ANNUAL REPORT 2022-2023



MK Footwear PLC.

TABLE OF CONTENTS

Welcome to MK Footwear PLC.	02	12	Three Years Financial Highlights
Letter of Transmittal	03	14	Director's Report to the Shareholders
Notice of the 8th Annual General Meeting (AGM)	04	19	Our Customers
Vision, Mission & Goals	05	20	Report on the Utilization of QIO Proceeds
Photo Gallery	06	21	Credit Rating Report
Corporate Directory	07	22	Share Holding Position
Board and Management Team	08	23	Declaration by CEO & CFO
Director's Profile	09	24	Independent Auditor's Report & Financial Statements
Chairman's Message	10	64	Proxy Form and Attendance Slip
Managing Director's Message	11		

Welcome to MK Footwear PLC.

MK Footwear PLC. was incorporated on November 12, 2015 vide registration no: C-126912/2015 under the Companies Act, 1994 naming MK Footwear Ltd. as a private limited company in Bangladesh and subsequently was converted into public limited company on May 29, 2022.

MK Footwear PLC. got permission for Qualified Investor Offer (QIO) by Small Capital Company Rules, 2022 on May 03, 2023 from Bangladesh Securities and Exchange Commission vide letter no. BSEC/CI/QIO/SC-37/2022/1251 and subsequently enlisted with Dhaka Stock Exchange Ltd. on June 20, 2023 and Chittagong Stock Exchange PLC on June 22, 2023 respectively.

MK Footwear PLC. is engaged in the production of all types of leather / non-leather / synthetic footwear, started its commercial production on July 02, 2020 and exporting 100% of its production to international market.

On receiving the orders from customers, MK Footwear PLC. produces the products and supplies to the different destination as per requirements of the customers. MK Footwear PLC. ensured superiority of its products by producing best quality, international standard leather / non-leather / synthetic footwear using best quality raw materials & technical excellence and finally attained buyers' dependability for on time production & delivery. Hence, the dependability of MK Footwear PLC. made the company fairly popular in foreign markets. It has made the company one of the leading footwear manufacturers of Bangladesh on which the international clientele can rely.

MK Footwear PLC. contributing to national GDP by adding values to its products and playing a pivotal role earning Foreign Currency which helps to ensure a sustainable growth of the industry.

All our relentless endeavors are aimed at adding values to our employees, customers, other stakeholders and to our country.



Letter of Transmittal

To
All Honorable Shareholders
Bangladesh Securities and Exchange Commission (BSEC)
Registrar of Joint Stock Companies & Firms (RJSC&F)
Dhaka Stock Exchange Limited (DSE)
Chittagong Stock Exchange PLC (CSE)
Central Depository Bangladesh Limited (CDBL)

Subject: Annual Report for the year ended June 30, 2023.

Dear Sir (s),

We are pleased to enclose herewith a copy of the Annual Report together with the Audited Financial Statements comprising Statement of Financial Position as at June 30, 2023, Statement of Profit or Loss and Other Comprehensive Income, Statement of Cash Flows and Statement of Changes in Equity for the year ended on June 30, 2023 along with notes thereon of MK Footwear PLC. for your kind information and records.

Thanking you

Sincerely yours,

By order of the Board,

Mohammed Tohidul Islam Company Secretary

dompany beer etary

Dated: January 04, 2024

Notice of the 8th Annual General Meeting (AGM)

Notice is hereby given to all the shareholders of **MK Footwear PLC.** that the 8th Annual General Meeting (AGM) of the Company will be held on **Sunday, January 28, 2024 at 03.30 p.m.** through virtual platform to consider the following agenda:

AGENDA

- 01. To receive, consider and adopt the Audited Financial Statements of the company for the year ended June 30, 2023 along with the report of the Directors' and Auditors' thereon.
- 02. To approve dividend for the year ended June 30, 2023.
- 03. To retire/re-appoint Directors of the company.
- 04. To appoint Statutory Auditors for the year ended June 30, 2024 and fix up their remuneration.
- 05. To transact any other business of the company with the permission of the Chair.

SPECIAL AGENDA

01. To consider and approve procurement of the most recent and updated machinery from the fund raised through Qualified Investor Offer (QIO) instead of the machineries declared in the prospectus.

All honorable shareholders are cordially requested to attend the meeting.

By order of the Board,

Dhaka, Bangladesh Date: January 04, 2024 (Mohammed Tohidul Islam)
Company Secretary

Distributions: All shareholders of the Company

Notes:

- I. The Record date was on November 30, 2023. The Shareholders whose names appeared in the Share Register of the Company and/or Depository Register of CDBL as on record date i.e. on November 30, 2023 would be entitled to attend at the 8th AGM.
- II. The 8th AGM of the Company will be conducted via live webcast through Digital Platform in line with the Order No. SEC/SRMIC/94-231/91, dated March 31, 2021 of Bangladesh Securities and Exchange Commission (BSEC).
- III. The members will be able to submit their questions/comments, and vote electronically 24 hours before commencement of the AGM and during the AGM. For logging into the system, the members need to enter their 16-digit Beneficial Owner (BO) ID number/ Folio number and other credentials as proof of their identity by visiting the link https://mkfootwear8thagm.digitalagmbd.net
- IV. A Member eligible to attend at the Annual General Meeting may appoint a proxy to attend and vote on his/her behalf. The "Proxy Form" must be affixed with requisite Revenue Stamp and submitted it at the Registered Office of the Company not later than 48 hours before the time fixed for the Meeting.
- V. Pursuant to the BSEC Notification No. BSEC/CMRRCD/2006-158/208/Admin/81 dated June 20, 2018 the Company will send the Annual Report 2022-2023 in soft format to the respective e-mail of the shareholders available in their BO account. However, interested shareholders may collect hard copy of the Annual Report 2022-2023 from the Company's share department, by submitting a written request. The soft copy of the Annual Report 2022-2023 will also be available in the Company's website at https://mk-footwear.com/

Details login process for the meeting will be available at company's website https://mk-footwear.com/ and the link will be e-mailed to the respective member's e-mail address and by SMS available with the Registers.

Vision, Mission & Goals

Vision

Our vision is to be a globally recognized and preferred footwear brand known for our commitment to excellence, innovation, and customer satisfaction. We strive to continuously push the boundaries of footwear design, technology, and sustainability, while maintaining our focus on delivering exceptional products and experiences to our customers.

Mission

Our mission as a footwear manufacturer is to create high-quality, comfortable, and stylish footwear that enhances the lives of our customers. We aim to provide footwear solutions that not only meet their functional needs but also reflect their personal style and contribute to their overall well-being.

Goals

Our goal is to establish ourselves as a trusted and respected footwear manufacturer, offering products that enhance the lives of our customers while making a positive difference in the world. Our goal is product excellence, customer satisfaction, sustainability, market leadership, employee engagement and social responsibility.

Picture Gallery













Annual Report - 06

Corporate Directory

Name of the Company

MK Footwear PLC.

Legal Form

The company was incorporated as a private limited company under the Companies Act, 1994 vide registration no: C-126912/2015 on November 12, 2015 subsequently was converted into public limited company on May 29, 2022. The Company was listed with Dhaka Stock Exchange Limited & Chittagong Stock Exchange PLC on June 20, 2023 & June 22, 2023 respectively.

Date of Incorporation November 12, 2015 **Date of Commercial Operation** July 02, 2020

Factory: 2022338647002060 & Dhaka: TRAD/DSCC/250842/2019 Trade License No. Nature of Business Manufacturing, Marketing & Exporting of different types

> of quality footwear. 871840237680

Company ETIN Company EBIN 002178418-0201

Registered Office and Factory Nayonpur Bazar, Chalkpara, Medical more, Mawna-Dulivita Rd, Mawna Union-1740, Gazipur.

Telephone & Fax Number +880-02-9836386 Email ID info@mk-footwear.com

Website https://mk-footwear.com/ **Board of Directors** 1. Mir Mahfuza Mohammed

> 2. Noor Mohammed 3. Md. Akteruzzaman

4. F. M Hasan Mahfuz Russell Name of Chairman Mir Mahfuza Mohammed

Name of Managing Director Noor Mohammed

Chief Financial Officer Mohammad Mahbub Alam **Company Secretary** Mohammed Tohidul Islam

Head of Internal Audit & Complaince S M Rabiul Ehsan **Authorized Capital** BDT 100,00,00,000 BDT 47,84,72,000 Paid up Capital

Date of Listing with DSE 20 June, 2023 Date of Listing with CSE 22 June, 2023

Statutory Auditor's Name G. KIBRIA & CO., Chartered Accountants

Salahuddin & Associates Compliance Auditor's Name Lead Bankers Rupali Bank Ltd.

Membership Leathergoods and Footwear Manufacturers & Exporters Association of Bangladesh (LFMEAB) Insurer

Green Delta Insurance Company Limited **Credit Rating Agency** CRISL (Credit Rating Information & Services Limited)

Tax Consultant/Tax adviser **Goldenview Consultancy Services**

Board and Management Team

Board of Directors

<u>Name</u>	Position
Mir Mahfuza Mohammed	Chairman

Noor Mohammed Managing Director

Md. Akteruzzaman Director
F. M Hasan Mahfuz Russell Director

Management Team

<u>Name</u>	Position
Noor Mohammed	Managing Director
Md. Akteruzzaman	Director
F. M Hasan Mahfuz Russell	Director
Mohammad Mahbub Alam	Chief Financial Officer
S M Rabiul Ehsan	Head of Internal Audit & Compliance
Mohammed Tohidul Islam	Company Secretary

Mohammed Tohidul Islam Company Secretary

Company Secretary

Mohammed Tohidul Islam

Chief Financial Officer

Mohammad Mahbub Alam

Head of Internal Audit & Compliance

S M Rabiul Ehsan

Directors' Profile



Mir Mahfuza Mohammed Chairman, MK Footwear PLC.

Mrs. Mir Mahfuza Mohammed was appointed as Chairman on 30.04.2022 of MK Footwear PLC. Mrs. Mohammed obtained B. Com, SZ. from Virginia State University Virginia, USA and has 6 years of professional experience in footwear industry. She is dynamic and under her leadership the company is enjoying the benefits of her expertness. She also leads the board and focuses it on strategic matters, overseeing the business. She plays a pivotal role in fostering the effectiveness of the board and individual directors, both inside and outside the board room.



Noor Mohammed Managing Director, MK Footwear PLC.

Mr. Noor Mohammed was appointed as Managing Director since incorporation of MK Footwear PLC. Mr. Mohammed obtained B.Sc. from Virginia State University Virginia, USA and has 9 years of professional experience in footwear industry. He also made himself a character to follow inside his own organization by his pleasant and flexible manner. As the Managing Director of the company, he directs and controls the company's overall operations and to give strategic guidance and directions to the board to ensure that the company achieves its mission and goals.



Md. Akteruzzaman Director, MK Footwear PLC.

Mr. Md. Akteruzzaman was appointed as sponsor Director of the company in 2015. He obtained B.A and M. A from Virginia State University Virginia, USA and has 9 years of professional experience in footwear industry. Mr. Akteruzzaman is energetic and dynamic. He managed to bring a broader vision in sales, marketing and customer care. He is an expert in the footwear industry. He looks after all activities of the company specially in compliance and internal control.



F. M Hasan Mahfuz Russell Director, MK Footwear PLC.

Mr. F. M Hasan Mahfuz Russell was appointed as Director on 30.04.2022 of MK Footwear PLC. Mr. Russell completed Bachelor of Business Administration (BBA), Major in Marketing, Finance and Accounting from NSU, also completed CA professional level from ICAB and has 7 years of professional experience in footwear industry.

He oversees the company's overall marketing plans and implements a strategic plan for market development.



Chairman's Message

Dear Shareholders.

Assalamualaikum,

I would like to take this opportunity to welcome you all to our 8th Annual General Meeting.

This is a crucial time, as we're all struggling and striving for a secure and better future. It's different from earlier times, but that makes our efforts even more important.

I want to take you back a few years, when a handful of us started this business venture. We had a great dream and a lot of hope, and we were determined to make our mark in this sector.

No path, especially in the export-oriented business, is simple and smooth. In the early stage, we worked quickly to establish our project, start commercial production, and finally begin exporting.

As no one can predict the future, we all know how the COVID-19 pandemic and the Russia-Ukraine war affected our business and the world. People, especially in the West, even reduced their consumption of basic needs.

However, we have no choice but to strive for excellence and regain our share of the export market. We're constantly searching for new opportunities and negotiating deals.

We wish to express our sincere gratitude for the trust you have placed in us, alongside your valuable investments, which have been instrumental in expanding our production capacity and ensuring its success in future.

I'm happy to announce that we've already secured export orders meeting our expectations for this year, with even more significant orders under negotiation. This positive trend shows no signs of slowing down.

Now, it's our responsibility to ensure your investments are safe and generate a good return. We're a well-run concern, and we understand the importance of achieving this goal.

If we work together with honesty and commitment, I'm confident that we can overcome any obstacles, including pandemics, war, and geopolitical unrest. We can win this race and achieve our goals.

Finally, I want to ask you to continue trusting our Board of Directors and management team. We have the experience and courage to steer this company through these challenging times.

Thank you all again for attending our 8th Annual General Meeting.

I wish you all a healthy and peaceful life.

Mx m mclenned

Mir Mahfuza Mohammed

Chairman



Managing Director's Message

Dear Shareholders,

Assalamualaikum,

Welcome you all to our 8th Annual General Meeting!

As you know, you've come to hear about the state, progress, potential, and profitability of our business.

First, let's look at our footwear sector in Bangladesh and its export market. Businesses rely heavily on costs, and

our labor costs are lower than competitors like China, Vietnam, and Cambodia.

Second, geopolitical factors impact business too. Many buyers and brands are now shifting orders and production: moving away from those countries and into Bangladesh.

We've benefitted from this trend for decades, and it inspired us to launch our project, start production, and export.

However, unexpected challenges have arisen. In our first year of exporting, we faced the COVID-19 pandemic. Despite being close to achieving our target, the Russia-Ukraine war dealt another blow, leading to a downturn in our export earnings and impacting living costs in our export market, especially the EU.

Despite these obstacles, we've been actively negotiating, communicating, and exploring new export markets world-wide. We're confident of a swift recovery and achieving our export target next year.

We appreciate your suggestions and continued support. These will be crucial in meeting our goals and maximizing returns on your investments.

Finally, I want to thank our CEO, Directors, management staff, technical personnel, and everyone who contributed to our journey, no matter how small.

Wishing you all good luck!

Noor Mohammed Managing Director

Three Years Financial Highlights

MK Footwear PLC. started its commercial production on July 02, 2020 and thus we are presenting only 03 years financial summary as under:

Amount in Taka

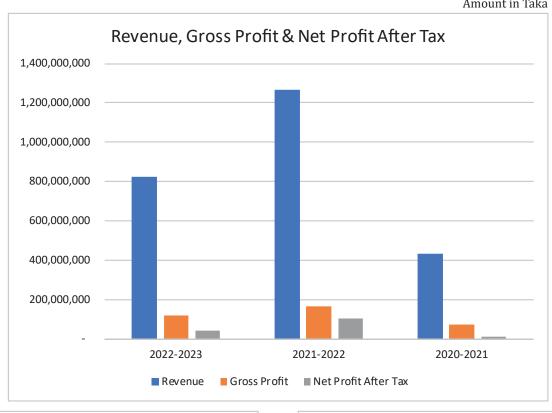
Operational Result	2022-2023	2021-2022	2020-2021
Revenue	82,46,75,259	1,26,88,44,877	43,55,05,568
Gross Profit	11,81,31,988	16,63,72,819	7,52,50,470
Profit from Operation	9,21,23,844	13,35,16,211	7,28,44,709
Net Profit Before Tax	6,11,44,094	11,12,99,904	1,50,49,627
Net Profit After Tax	4,06,66,309	10,30,89,285	1,08,04,591

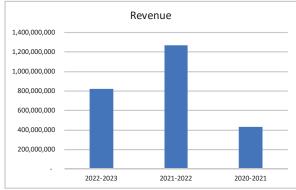
Financial Position	osition 2022-2023		2020-2021	
Non-Current Assets	1,32,76,89,922	1,23,11,69,273	1,14,26,91,923	
Current Assets	92,36,00,546	86,01,68,215	57,29,11,550	
Shareholders' Equity	78,01,96,356	49,00,24,297	32,04,35,012	
Short Term Liability	68,50,71,502	69,47,58,000	42,23,27,215	

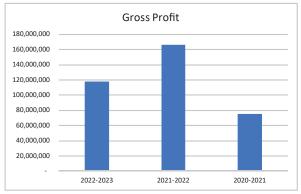
Key Financial Ratios	2022-2023	2021-2022	2020-2021
Current Ratio	1.09	0.95	0.90
Debt to Equity Ratio	1.64	2.85	3.68
Net Income Ratio	4.93%	8.12%	2.48%
Return to Equity Ratio	5.21%	21.04%	3.37%
Earnings Per Share	1.07	3.19	10.80

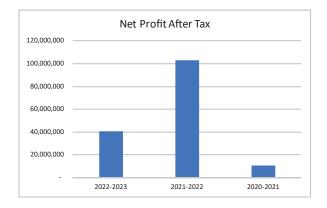
Graphical Presentation













Director's Report to the Shareholders

Dear Shareholders,

Assalamu Alaikum,

The Directors of MK Footwear PLC. have the pleasure in presenting to the shareholders their report together with the Audited Statement of Financial Position as at June 30, 2023, Statement of Profit or Loss & Other Comprehensive Income, Statement of Cash Flows and Statement of Changes in Equity for the year ended June 30, 2023 along with the Auditor's Report thereon and disclosers in the following paragraph for your valued consideration, approval and adoption.

This Report has been prepared according to section 184 of the Companies Act, 1994 and Bangladesh Securities and Exchange Commission (BSEC) Notification No. BSEC/CMRRCD/2006-158/207/Admin/80, date June 03, 2018.

Industry Outlook

Footwear exports are the second highest contributor to the national exports after apparel. The footwear export is now set to be the next to the ready-made garment (RMG) sector of the country. Bangladesh's footwear sector has built a strong position in the international market appreciations to the quality Bangladeshi products and competitive prices. Bangladesh main export markets are Canada, Italy, Poland, Netherlands, Spain, Germany, and USA are on a rising trend with a growing demand. The Country's footwear industry experienced a meteoric rise in the past decade.

Revenue

As you know the company is 100% export oriented and the principal activities of the company are to carry on the business of manufacturing and exporting of all kinds of footwear. The sale proceeds stood at Tk. 82,46,75,259 during the last financial year. The efficient and prudent management of process control has enabled the company to avoid financial catastrophe due to world economic depression and earn substantial profit instead.

The operating financial results of the Company for the year 2022-2023 as compared to previous year are summarized hereunder:

Particulars	2022-2023	2020-2021
Turnover	82,46,75,259	1,26,88,44,877
Gross Profit	11,81,31,988	16,63,72,819
Net Profit (Before Tax)	6,11,44,094	11,12,99,904
Provision for Taxation	1,06,93,160	1,06,05,279
Net Profit (After Tax)	4,06,66,309	10,30,89,285
Earnings Per Share (EPS)	1.07	3.19

Risk and Concerns

Changes in the existing global or national policies can have either positive or negative impacts for the company. Any scarcity or price hike of raw materials due to change in policy in the international market might hamper the production and profitability.

Moreover, the performance of the company may be affected by the natural, political and economic instability both in Bangladesh and worldwide. Any instance of political turmoil and disturbance in the country may adversely affect the economy in general.

Similarly, risks and concern of the industry depends on the Government policy as well. However, exports being the major foreign currency earner have always enjoyed special consideration from all the successive Governments and expectation is that it will continue in the future.

We have a separate legal department and an Internal Control and Compliance department to identify different business risks. In case of complexities, we consult outside expert/legal adviser.

A discussion on cost of goods sold, gross profit and net profit

Amount in Tk.

Particulars	2022-2023	2020-2021
Sales	82,46,75,259	1,26,88,44,877
Cost of Goods Sold	70,65,43,271	1,10,24,72,058
Gross Profit	11,81,31,988	16,63,72,819
Net Profit for the year	4,06,66,309	10,30,89,285

Discussion on continuity of extra-ordinary gain or loss

There is no significant extra-ordinary gain or loss during the financial year.

Related Party Transactions

Related party transactions are presented in note no. 41 of the notes to the financial statements.

Directors Appointment and Re-Appointment

With regard to the appointment, retirement and re-appointment of Directors, the company is governed by its Articles of Association, the Companies Act, 1994 and other related legislations. Accordingly, the following Directors of the Board will retire in the annual general meeting and both are eligible for re-appointment. The directors are:

- 1. Mr. Md. Akteruzzaman
- 2. Mr. F. M Hasan Mahfuz Russell

Utilization of Proceeds from QIO Issue

Mk Footwear PLC. has QIO issue and near about 98% of the proceeds has utilized. The detailed audited statement / certificate on utilization of QIO proceeds shown in page no. 20.

Financial Reporting Framework

a) Fairness of Financial Statements

The Financial Statements prepared by the Management of MK Footwear PLC present fairly its state of Affairs, the result of its operations, Cash Flows and Changes in Equity.

b) Books of Accounts

Books of Accounts of the Company have been maintained properly.

c) Accounting Policies

Appropriate Accounting Policies have been consistently applied in preparation of the Financial Statements and that the accounting estimates are based on reasonable and prudent judgment.

d) Application of IAS & IFRS

International Accounting Standards (IAS) & International Financial Reporting Standards (IFRS) as applicable in Bangladesh, have been followed preparation of the Financial Statements.

Internal Control System

The Board has already been established and practicing effective Internal Control System which is sound in design and has been effectively implemented and monitored.

Rights and Protection of Minority Shareholders

The Board hereby confirmed that the rights and interest of minority shareholders have been fully protected in the company.

Going Concern

The company has adequate resources to continue its operation for the foreseeable future. For this reasons, the directors continue to adopt going concern basis in preparing the accounts. The current credit facilities and resources of the company provides sufficient fund to meet the present requirements of its existing business.

Significant Variance within the Financial Year

There was a significant variance from last years operation to current years operation due to rusia-ukraine war, recession and other circumstances in the Global Market and in this industry.

Key Operational and Financial Data at least preceding 05 years:

Amount in Taka

Particulars	2022-2023	2021-2022	2020-2021	2019-2020	2018-2019
Authorized Capital	100,00,00,000	100,00,00,000	5,00,00,000	5,00,00,000	5,00,00,000
Total non-current Assets	132,76,89,922	123,11,69,273	114,26,91,923	98,04,19,794	81,21,38,735
Retained Earnings	15,22,18,606	11,15,52,297	84,63,012	(23,41,579)	(9,76,403)
Revenue	82,46,75,259	126,88,44,877	43,55,05,568	0	0
Gross Profit	11,81,31,988	16,63,72,819	7,52,50,470	0	0
Profit before Tax	6,11,44,094	11,12,99,904	1,50,49,627	(17,05,309)	(2,82,232)
Profit after Tax	4,06,66,309	10,30,89,285	1,08,04,591	(13,65,176)	(2,82,232)
EPS	1.07	3.19	10.80	(1.37)	(0.28)
NAV	16.31	12.95	10.27	9.92	9.02

Dividend

The Board of Directors of MK Footwear PLC. has **proposed 10% cash dividend** to shareholders other than sponsors and director for the year 2022-2023.

Interim Dividend

No interim dividend was declared during the year 2022-2023.

Dividend Policy

- i. The profit of the Company, subject to any special right relating thereto created or authorized to be created by the Memorandum and subject to the provisions of the Articles of Association, shall be divisible among the members in proportion to the amount of capital paid-up on the shares held by them respectively.
- ii. The dividend shall be recommended by the Board of Directors time to time for distributing the accumulated profit.
- iii. No dividend shall be payable except out of the profits of the Company or any other undistributed profits. The dividend shall not carry interest as against the Company.
- iv. The Directors may from time to time pay the members such interim dividend as in their judgment the financial position of the Company may justify.
- v. A transfer of shares shall not pass the right to any dividend declared thereon before the registration of transfer.
- vi. The Company shall maintains all rules and compliance of DSE, CSE and BSEC on the subject of Dividend.
- vii. No limitation in payment of the dividend is stipulated in any debt instrument or otherwise.

Board Meetings and Attendance

The Board of Directors were present in the board meeting in compliance with the Companies Act, 1994 under section 96. Total 08 nos of Board Meeting were held during the financial year 2022-23 and the attendance status was as follows:

SL No	Name	Position	Meeting	Attended
1	Mir Mahfuza Mohammed	Chairman	8	8
2	Noor Mohammed	Managing Director	8	8
3	Md. Akteruzzaman	Director	8	8
4	F. M Hasan Mahfuz Russell	Director	8	8

Position of Shareholding Directors and Management

Details of Shareholding position of Chairman, Managing Director, Directors, Chief Financial Officer and Company Secretary as under:

SL No	Name	Position	Total nos. of Shares	% of total Share holding position
1	Mir Mahfuza Mohammed	Chairman	30,00,000	6.27%
2	Noor Mohammed	Managing Director	1,78,67,200	37.34%
3	Md. Akteruzzaman	Director	21,00,000	4.39%
4	F. M Hasan Mahfuz Russell	Director	15,00,000	3.13%
5	Mohammed Tohidul Islam	Company Secretary	50,000	0.10%
6	Mohammad Mahbub Alam	Chief Financial Officer	Nil	Nil

Appointment of External Auditors

Existing Auditors G. Kibria & Co, Chartered Accountants, will retire in 8th Annual General Meeting and being eligible, the firm offered themselves for appointment as Statutory Auditors for the Year 2023-2024 and agreed with the remuneration of Tk. 3,50,000 (Taka three lac fifty thousand) including Tax & Excluding VAT.

Deceleration on special resolution

In addition to general agenda of this 8th AGM there is a special agenda on the utilization of QIO fund and we hereby giving a declaration on the said agenda and a special resolution has been taken by the Board of Directors to procure most recent and updated machinery for more production using the fund raised through Qualified Investor Offer (QIO) instead of the machineries declared in the prospectus, which also helps to reduce the cost of production and ultimately will be beneficial to our company.

Declaration by CEO & CFO to the Board

Declaration by the CEO and the CFO to the Board has been disclosed in page no. 23.

Relation and communication with the Shareholders

The Company has been arranging regular Annual General Meeting (AGM) as per Companies Act, 1994 through which shareholders are informed about the Company's progress, important activities and development activities undertaken. As a result, the shareholders, concerned organizations and the people get various information about the Company in due time. The Shareholders of the Company are able to collect all required information from our Share Department through land phone, and e-mail service.

Regular communication with Shareholders is made through

a. Registered Office b. Land Phone c. E-mail d. Annual Report e. AGM and f. Website.

SWOT Analysis

SWOT analysis is the acronym for Strengths, Weaknesses, Opportunities and Threats which are a structured planning method that evaluates those four elements of a business venture.

Strengths

- State of the art manufacturing plant and machineries
- Exquisite products due to usage of high-quality raw materials and immaculate finishing
- Low-cost production compared to manufacturers overseas
- Highly trained and experienced craftsmen and designers with a passion for perfection
- Local and International Standards compliant facility
- Highly capable production & administration team
- Strong rapport with existing international client base
- Highly diversified product range
- Product customizability subject to high order quantities
- High standard of quality control

Weaknesses

- New establishment with economies of scale lower than larger manufacturers
- Relatively low marketing budget compared to large scale exporters
- Higher overhead costs compared to non-compliant companies
- Cannot undercut local competitors in export market due to being a new company
- Little brand image in comparison to competitors
- Difficulty in competing with established international manufacturers
- Current economic recession due to war & geo-political unrest is unfavorable for Footwear producers

Opportunities

- Growing footwear demand internationally
- International buyers want high standard compliant suppliers
- USA and China trade war
- China, Vietnam and India's increasing overhead costs and wages
- International affinity towards cheaper suppliers and high-quality products together
- Increasing marginal demand for athletic footwear
- Government cash incentives support
- Demand for product differentiation in the global market

Threats

- Increasing investments & trends of setting up new footwear factories
- Stiff competition from China, Vietnam and India
- Constantly increasing standards demanded by market
- Unstable interest rates
- Fluctuating demand due to war & recession world-wide

Appreciation

Finally, on behalf of the Board, I would like to thank all the employees of MK Footwear PLC. for their tremendous efforts, passion and resilience in delivering results in a fiercely competitive environment in the pandemic and unstable world economy. I would also like to express sincere gratitude to the Stakeholders of the Company for their continued support that has paved the way for sustainable success.

Besides, we express our gratitude to all our stakeholders for their co-operation and guidance extended to the Company during the year which helped up to prosper and achieve our target.

I once again assure you that no effort will be spared from our part to try and achieve a sustainable position for our Company in the days to come.

Thank you all

On behalf of the Board of Directors,

Men molemned

Mir Mahfuza Mohammed

Chairman

Our Customers





















Report on the Utilization of QIO Proceeds

Habib Sarwar Bhuiyan & Co. Chartered Accountants

For the Period from July, 2023 to September, 2023 Report on the Utilization of QIO Proceeds

MK Footwear PLC

10.00 Crore Amount (BDT) of Capital Raised Through IPO

June 15, 2023

Date of Close of Subscription

Name of the Company

Proceeds Receiving Date

Within 12 month of receiving the IPO proceeds June 21, 2023 Last Date of Utilization of Fund as per prospectus

(Amount in BDT)

		Remarks			
		Un-Utilized %	2.10%	10.37%	2.32%
	Status of uti in in Utilized %	Total Un -Utilized Un-Utilized Remarks Amount %	20,44,647	2,75,253	23.19.900
		Utilized %	97.90%	89.63%	%89.26
		Total Utilization in this Period Amount	9,53,00,000	23,80,100	9.76.80.100
	Amount	prospectus	9,73,44,647	26,55,353	10.00.00.000
		Time line as per prospectus	Within 12 month of receiving the IPO proceeds	Within 12 month of receiving the IPO proceeds	Total
	Durnoso	Mentioned in the	Plant and Machineries	QIO Expenses	_

a â

S

Min.M. Materina MK Footwear PLC

Managing Director MK Footwear PLC

Chief Financial Officer Te Acon MK Footwear PLC

Chartered Accountants Registration no: CAF-001-010 Habib Sarwar Bhuiyan & Co. Signed By:



Md. Habjbdílah FCA Enrolment No.: 0411 Managing Partner

During this period, we declare that TK. 9,76,80,100 IPO fund has been utilized according to our prospectus.

Dated: December 10, 2023

â

Note:

- INTERNATIONAL LIMITED, Flat E, 2/F, Rail to Mansion, 183 King's Road, North Point, Hongkong, among which USD 8,54,150 has been paid as margin deposit from the IPO Fund. The machineries arrived on Chittagong Port on 07,09,2023 and 20,09,2023 and subsequently transported to The company had opened a Letter of Credit (L/C No-0000026323010110) under Pro forma invoice No-2023001 on July 07,2023 with Rupali Bank Limited, Dilhkusha C/A branch, Ac no.# 0018020009691 of total L/C value of USD 8,54,150 for importing automatic machinery from IVY-ATLAS the factory premises on 14.09.2023 and 01.10.2023. â
 - Statutory audit for the FY 2022-2023 has been conducted by G. Kibria & Co., Charlered Accountants. ઇ

Credit Rating Report



Credit Rating Information and Services Limited

First ISO 9001 : 2015 Certified Credit Flating Company in Bangladesh Operating Since 1995

CREDIT RATING REPORT MK FOOTWEAR PLC

REPORT: RR/70824/23

CRISI. Nakshi Homes (4" & 5" Floor) 6/1A, Segunbagicha, Ohaka-1000 Tel: 9530991-4 Fax: 88-02-953-0995 widhi shemilad.com

Rating Contact: Md. Asind Muq Chief Rating Officer asifificrated.com

Analysts: Jubair Md. Hasan

Entity Rating Long Term: A-Short Term: 5T-3

Outlook: Stable

MK FOOTWEAR

ACTIVITY

leather shoes, sandals, and other

DATE OF INCORPORATION

CHAIRMAN

MANAGING DIRECTOR

TOTAL ASSETS

Public Limited

Page 1 of 13

This is a credit rating report as per the provisions of the Credit Rating Companies Rules 1996. CRISE's entity rating is valid one year for long-term rating and 6 months for short term rating. CRISE's Bank Joan rating (bir) is valid one year for long term facilities and up-to 365 days (according to tenure of short term facilities) for short term facilities. After the above periods, these ratings will not carry any validity unless the entity goes for surveillance.

CRISE followed Corporate Rating Methodology published in CRISE website synexicitalist.com

Date of Rating: Novemb	er 21, 2023	Valid up to: N	lovember 20, 2024
	1	Long Term	Short Term
Entity Rating		Α-	ST-3
Outlook		Stable	
Bank Facilities Rating		1000000	
Bank/FI	Mode of Exp	osures (Tk. in millions)	Bank Loan Rating
Rupali Bank Ltd.		O of Tk. 852.74 CLL of Tk. 779.03	bir A-

RATING RATIONALE 1.0

CRISL has upgraded the Long Term rating to 'A-' (pronounced as single A minus) rating and 'ST-3' rating in the Short Term of MK Footwear PLC (hereinafter referred to as "MKPpLC" or 'the Company") on the basis of its audited financials and other relevant quantitative and qualitative information up-to the date of the rating. The above ratings have been assigned due to some fundamentals such as listing in stock exchange, moderate financial performance, good capacity utilization, an experienced management team, good infrastructure facilities, and good quality control mechanism, etc. The above factors are, however, constrained to some extent by demand fall risk, the risk of price fluctuation as well as some other industry-specific and macroeconomic factors.

The Long Term rating indicates that entities rated in this category are adjudged to be of an adequate safety for timely repayment of financial obligations. This level of rating indicates a corporate entity with an adequate credit profile. Risk factors are more variable and greater in periods of economic stress than those rated in the higher categories.

The Short Term rating indicates good certainty of timely payment. Liquidity factors and company fundamentals are sound. Although ongoing funding needs may enlarge total financing requirements, access to capital markets is good. Risk factors are small.

CRISL also placed the company with a "Stable" outlook in consideration that its fundamentals may remain unchanged during the rating validity period.

COMPANY PROFILE 2.0

MK Footwear PLC is involved in the manufacturing of 100% export-oriented synthetic shoes MK Footwear PLC is involved in the manufacturing of 100% export-oriented synthetic shoes, leather shoes, sandals, and other leather goods such as wallets, money bags, ladies' handbags, etc. It was incorporated as a private limited company on November 12, 2015, under the Companies Act, 1994 with the Registrar of Joint Stock Companies and Firms, Bangladesh vide registration no. C-126912/2015 and was subsequently converted into a public limited company on May 29, 2022. The commercial operation of the company started on July 02, 2020. MKFPLC has been operating under the leadership of Mr. Noor Mohammed, a renowned business personality having long exposure in diversified fields of business. The production capacity of the company is 3 lac pairs per month. The registered office and factory of the company are located at Nayonpur Bazar, Chalkpara, Mawna, Gazipur, Bangladesh.

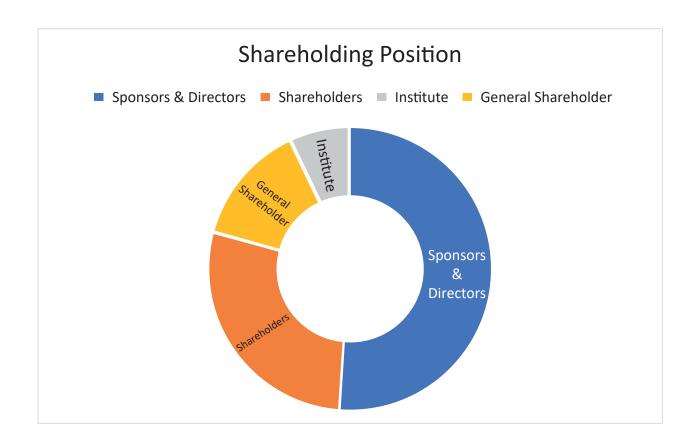
2.1 Ownership Pattern

The Board of the Company is promoted by the members who have been playing a significant role in the fine standing of the Company having substantial experience in the related sector. The company is managed and controlled under the umbrella of common control mechanism being guided and supervised by the Managing Director. It also follows a good management practice, which is headed by the Chairman- Ms. Mir Mahfuza Mohammed followed by the Managing Director- Mr. Noor Mohammed, and other individual Directors and Shareholders.

For Chief Executive Officer Tanzirul Islam Vice President Credit Rating Information and Services Limited

Share Holding Position

Dantisulaus	1	As on June 30, 2023			
Particulars	No. of Shares	Value of Shares	% of Shares		
Sponsors & Directors	24,467,200	244,672,000	51.14%		
Shareholders	13,380,000	133,800,000	27.96%		
Institute	3,277,077	32,770,770	6.85%		
General Shareholder	6,722,923	67,229,230	14.05%		
Total	47,847,200	478,472,000	100.00%		



Declaration By CEO & CFO

The Board of Directors

MK Footwear PLC.

Subject: Declaration on Financial Statements for the year ended on June 30, 2023

Dear Sirs,

We do hereby declare that:

- 1) The Financial Statements of Mk Footwear PLC. for the year ended on June 30 2023 have been prepared in compliance with International Accounting Standards (IAS) or International Financial Reporting Standards (IFRS), as applicable in the Bangladesh.
- 2) The estimates and judgments related to the financial statements were made on a prudent and reasonable basis, in order for the financial statements to reveal a true and fair view;
- 3) The form and substance of transactions and the Company's state of affairs have been reasonably and fairly presented in its financial statements;
- 4) To ensure above, the Company has taken proper and adequate care in installing a system of internal control and maintenance of accounting records;
- 5) Our internal auditors have conducted periodic audits to provide reasonable assurance that the established policies and procedures of the Company were consistently followed; and
- 6) The management's use of the going concerns basis of accounting in preparing the financial statements is appropriate and there exists no material uncertainty related to events or conditions that may cast significant doubt on the Company's ability to continue as a going concern.

In this regard, we also certify that:

- i. We have reviewed the financial statements for the year ended on June 30, 2023 and that to the best of our knowledge and belief.
- ii. These statements do not contain any materially untrue statement or omit any material fact or contain statements that might be misleading.
- iii. These statements collectively present true and fair view of the Company's affairs and are in compliance with existing accounting standards and applicable laws.
- iv. There are, to the best of knowledge and belief, no transactions entered into by the Company during the year which are fraudulent, illegal or in violation of the code of conduct for the company's Board of Directors or its members.

Sincerely yours,

F. M Hasan Mahfuz Russell

CEO

Mohammad Mahbub Alam

CFO

Independent Auditor's Report To the shareholders of MK FOOTWEAR PLC. Report on the Audit of the Financial Statements

Opinion

We have audited the financial statements of MK FOOTWEAR PLC. (the Company), which comprise the Statement of Financial Position as at 30 June 2023, and Statement of profit or loss & other Comprehensive Income, Statement of Changes in Equity and Statement of Cash Flows for the year then ended, and notes to the financial statements, including a summary of significant accounting policies and other explanatory information.

In our opinion, the financial statements give true and fair view, in all material respects, of the financial position of the company as at 30 June 2023, and its financial performance and its cash flows for the year then ended in accordance with International Financial Reporting Standards (IFRS), the Companies Act 1994, the Securities and Exchange Rules 2020 and other applicable laws and regulations.

Basis for Opinion

We conducted our audit in accordance with International Standards on Auditing (ISAs). Our responsibilities under those standards are further described in the Auditors' Responsibilities for the Audit of the Financial Statements section of our report. We are independent of the company in accordance with the International Ethics Standards Board for Accountants' Code of Ethics for Professional Accountants (IESBA code) together with the ethical requirements that are relevant to our audit of the financial statements in Bangladesh, and we have fulfilled our other ethical responsibilities in accordance with the IESBA Code. We believe that the audit evidence we have obtained is sufficient and appropriate to provide a basis for our opinion.

Emphasis of Matters

Without qualifying our opinion, we would like to draw the attention of the following matters:

- 1. During the course of audit it is observed that MK Footwear PLC has made necessary provision and transferred entire WPPF provision amount of BDT 5,564,995 for the year 2021-2022 to MK Footwear PLC WPPF Bank Account which is disclosed in Note # 4.06 and 23. The company also deposited 10% of the said amount to Bangladesh Labour Welfare Foundation. We were not provided any the Audited Financial Statements of MK Footwear PLC "Workers Profit Participate Fund (WPPF)".
- 2. With reference to the Note # 12 we state that the company provided loan to its related entity named "Moynakuti Agro Industries Limited" and the balance of the loan as on 30 June 2023 is BDT 100,326,000 shown under the head "Inter-Company Receivable". The company provided the said loan before it converted into public limited company. In observance to the Order of Bangladesh Securities and Exchange Commission notification No. SEC/CMMRRCD/2006-159/Admin/02-10 dated 10 September 2006, the company decided not to provide any further loan to any of its related entity and has taken steps to realize the receivable as soon as possible.

Key Audit Matters

Key audit matters are those matters that, in our professional judgment, were of most significance in our audit of the financial statement of the current period. These matters were addressed in the context of our audit of the financial statements as a whole, and in forming our opinion thereon, and we do not provide opinion on these matters.

Risk	Our response to the risk	
Revenue-Export, Cash Incentive & Accounts & Other Receivables		
revenue of Tk. 824,675,259 in Note 25, cash Incentive revenue in Note 30 Tk. 69,186,905 & Accounts & Other	We have tested the design and operating effectiveness of key controls focusing on the following: Dobtaining an understanding of and assessing the design and operating effectiveness of controls designed to ensure that revenue is recognized in the appropriate accounting period.	

The company generates revenue from export sale & received cash incentive from Bangladesh Government. The timing of the revenue recognized and realized increases the risk of exposure of revenue to foreign exchange fluctuations.

There is also a risk that revenue may be overstated due to fraud through manipulation of the timing of the opening of letter of credit and timing of goods exported.

We identified the revenue was decrease significantly (by 35.01%) as well as revenue recognition as key audit matter as it is one of the key performance indicators of the Company, which give rise to an inherent risk of the existence and the accuracy of the revenue.

- Assessed whether the revenue recognition policy is appropriate and is in line with IFRS 15 Revenue from contracts with customers.
- ➤ Performed walkthrough tests to understand the adequacy and the design of the revenue cycle.
- Obtaining Sales Ledger.
- Collect Sample of Sales Contract, Sales invoice, Bill of export, Bill of leading Its match with Vat Return & Sales Ledger.
- ➤ For Cash Incentive Obtaining Ledger, Cash Incentive Certificate from Chartered Accountants Firm, Proceed realization certificate, application submitted to the bank, Collect certificate from bank for cash incentive realization. Out of total Cash Incentive income of BDT 69,186,905 MK Footwear PLC recognize Incentive income BDT 33,000,000 as per auditor certificate and as per proceed realization certificate BDT 36,186,905.
- Collect Certificate from Bank regarding Export, Export Realization, PRC for Subsequent receivable realization
- ➤ For Accounts and other receivable collect ledger, collect Bill of export for Outstanding Invoice, Collect PRC for receivable subsequent Realization.
- Finally, assessed the appropriateness and presentation of disclosures related to relevant accounting standards

Valuation of inventory & Purchase

The inventory of Tk. 395,313,603 at 30 June, 2023 held in Factory warehouses and across multiple product lines in factory & Purchase were Made Tk. 474,429,301 for the period from 01 July 2022 to 30 June 2023.

Inventories are carried at the lower of cost and net realizable value. As a result, the Directors judgment in determining the appropriate values for slow-moving or obsolete items.

Purchase are rightly recorded in the Financial statements

We challenged the appropriateness of management's assumptions applied in calculating the value of the inventory provision by:

- Evaluating the design and implementation of key inventory controls operating across the factory and warehouse;
- ➤ The Company made most of the purchase through import. For the confirmation of purchase we collect the ledger, collect sample of bill of entry, Invoice, Lc, Match with vat return & Ledger and subsequent LC payment from bank Statements.
- Physically count of inventory at the reporting date was done by management. We verify the inventory physically on the test basis during the counting which was counted by management
- > Reviewing the historical accuracy of inventory provisioning and the level of inventory write-offs during the year; and challenging the completeness of inventory provisions through assessing actual and forecast sales of inventory lines to assess whether provisions for slow-moving/obsolete stock are valid and complete.

- ➤ Evaluated, on a sample basis, whether inventories were stated at the lower of cost and net realizable value at the reporting date by comparing the sales prices of inventories subsequent to the reporting date;
- ➤ Comparing the net realizable value obtained through a detailed review of sales subsequent to the yearend, to the cost price of a sample of inventories and comparison to the associated provision to assess whether inventory provisions are complete;
- Finally, assessed the appropriateness and presentation of disclosures related to relevant accounting standards.

Measurement of deferred tax Assets

The net deferred tax liability totaling Tk. 25,036,042 as at 30 June, 2023 in annex V.

Significant judgment is required in relation to deferred tax liabilities as it is dependent on forecasts of future profitability over a number of years.

We additionally carried out the following substantive testing for this item:

- ➤ We obtained an understanding, evaluated the design and tested the operational effectiveness of the company's key controls over the recognition and measurement of deferred tax liabilities and the assumptions used in estimating the company's future taxable income.
- ➤ We also assessed the completeness and accuracy of the data used for the estimations of future taxable income.
- We involved tax specialists to assess key assumptions, controls, recognition and measurement of deferred tax liabilities.
- We also assessed the appropriateness of presentation of disclosures against IAS-12 income tax.

Valuation of Property, Plant and Equipment

The Written Down Value (WDV) of the PPE amounted to Tk. 1,132,951,786 at 30 June, 2023. The valuation of PPE was identified as a key audit matter due to the significance of this balance to the financial statements.

Expenditures are capitalized if they create new or enhance the existing assets, and expanded if they relate to repair or maintenance of the assets. Classification of the expenditures involves judgment. The useful lives of PPE items are based on management's estimates regarding the period during which the asset or its significant components will be used. The estimates are based on historical experience and market practice and take into consideration the physical condition of the assets.

Apparently, the carrying value of PPE represents a significant portion of the Company's assets and therefore is a function of charging depreciation that involved estimation. Therefore, it has been considered a significant area of auditor's judgment and special attention. There is also a risk that the impairment charges) not have been recognized.

Our audit included the following procedures:

- Reviewed basis of recognition, Measurement and valuation of assets;
- Observed procedures of assets acquisition, depreciation and disposal;
- Checked ownership of the major assets;
- Performed physical asset verification at the year end.
- Critically reviewed the Company's assumptions in relation to recoverable amounts of the major PPE to identify if there is any requirement of recognition of impairment.
- ➤ We evaluated whether the useful lives determined and applied by the management were in line with historical experience and the market practice.
- We checked whether the depreciation of PPE items was commenced timely, by comparing the date of the reclassification from capital in progress to ready for use, with the date of the act of completion of the work.

Share Capital

During the year Company increase its share capital by Tk. 100,000,000 through issue of 10,000,000 number of ordinary share having face value of Tk. 10 through Qualified Investor Offer by Small Capital Company Rules, 2022 of Bangladesh Security Exchange Commission.

There is a risk that amount are received into company account or not.

Our audit included the following procedures:

- > For New share money deposit we collect bank statements.
- The Bangladesh Securities and Exchange Commission (BSEC) permission
- > Extraordinary General Meeting (EGM) Minutes
- > Dhaka Stock Exchange allotment report.
- Finally, assessed the appropriateness of the presentation and disclosures required by accounting standards.

Short & Long-Term Loan

As at 30 June 2023, the reported amount of total long-term loan is Tk. 849,178,672 (Note:18), Short Term Loan Tk. 422,832,006 (Note:21) and Accepted Liability (Note:20) 115,724,400 respectively. The company borrowed fund from Rupali Bank Ltd.

The company may face difficulties due to unfavorable movement in interest rate, monetary policy and adverse variance between Import & export that may result in short-term cash flow crisis.

In order to obtain the completeness and accuracy of the measurement of said loan, we have tested the following key control activities:

- > Attends the actual position of loan.
- > Checking the bank statement.
- > Checking the loan Section letter.

Our substantive procedure in relating to these Loan recognition and measurements are following:

- Checked the bank statement also with the opening balance.
- > Checked the recording of the transaction
- ➤ We verified sanction letter, loan schedule and bank statements to confirm the loan outstanding and found that the balance had been reported in the financial statements accurately.
- ➤ We also checked the financial expenses obtaining bank certificate and recalculated the interest expenses.
- Classification of loan and repayment schedule as well. and
- Received third party balance confirmation letter from Rupali Bank Ltd.
- Finally, assessed the appropriateness and presentation of disclosures related to relevant accounting standards.

Other Information

Management is responsible for the other information. The other information comprises all of the information other than the financial statements and our auditor's report thereon. The directors are responsible for the other information.

Our opinion on the financial statements does not cover the other information and we do not express any form of assurance conclusion thereon.

In connection with our audit of the financial statements, our responsibility is to read the other information and , in doing so, consider whether the other information is materially inconsistent with the financial statements or our knowledge obtained in the audit or otherwise appears to be materially misstated. If, based on the work we have performed, we conclude that there is a material misstatement of this other information we are required to report that fact. We have nothing to report in this regard.

Responsibilities of Management and Those Charged with Governance for the Financial Statements and Internal Controls

Management is responsible for the preparation and fair presentation of the financial statements in accordance with IFRSs, the Companies Act 1994, the Securities and Exchange Rules 2020 and other applicable laws and regulations and for such internal control as management determines is necessary to enable the preparation of financial statements that are free from material misstatement, whether due to fraud or error.

The companies Act, 1994 require the management to ensure effective internal audit, internal control and risk management functions of the company.

In preparing the financial statements, management is responsible for assessing the company's ability to continue as a going concern, disclosing, as applicable, matters related to going concern and using the going concern basis of accounting unless management either intends to liquidate the company or to cease operations, or has no realistic alternative but to do so.

Those charged with governance are responsible for overseeing the company's financial reporting process.

Auditor's Responsibilities for the Audit of the Financial Statements

Our objectives are to obtain reasonable assurance about whether the financial statements as a whole are free from material misstatement, whether due to fraud or error, and to issue an auditor's report that includes our opinion. Reasonable assurance is a high level of assurance, but is not a guarantee that an audit conducted in accordance with ISAs will always detect a material misstatement when it exists. Misstatements can arise from fraud or error and are considered material if, individually or in the aggregate, they could reasonably be expected to influence the economic decisions of users taken on the basis of these financial statements.

As part of an audit in accordance with ISAs, we exercise professional judgment and maintain professional skepticism throughout the audit. We also:

- Identify and assess the risks of material misstatement of the financial statements, whether due to fraud or error, design and perform audit procedures responsive to those risks, and obtain audit evidence that is sufficient and appropriate to provide a basis for our opinion. The risk of not detecting a material misstatement resulting from fraud is higher than for one resulting from error, as fraud may involve collusion, forgery, intentional omissions, misrepresentations, or the override of internal control.
- Obtain an understanding of internal control relevant to the audit in order to design audit procedures that are appropriate in circumstances.
- Evaluate the appropriateness of accounting policies used and the reasonableness of accounting estimates and related disclosures made by management.
- Conclude on the appropriateness of management's use of the going concern basis accounting and, based on the audit evidence obtained, whether a material uncertainty exists related to events or conditions that may cast significant doubt on the Company's ability to continue as a going concern. If we conclude that a material uncertainty exists, we are required to draw attention in our auditor's report to the related disclosures in the financial statements or, if such disclosers are inadequate, to modify our opinion. Our conclusions are based on the audit evidence obtained up to the date of our auditor's report. However, future events or conditions may cause the company to cease to continue as a going concern.
- Evaluate the overall presentation, structure and content of the financial statements, including the disclosures, and whether the financial statements represent the underlying transactions and event in a manner that achieves fair presentation.

We communicate with those charged with governance regarding, among other matters, the planned scope and timing of the audit and significant audit findings, including any significant deficiencies in internal control that we identify during our audit.

We also provide those charged with governance with a statement that we have complied with relevant ethical requirements regarding independence, and communicate with them all relationships and other matters that may reasonably be thought to bear on our independence, and where applicable, related safeguards.

From the matters communicated with those charged with governance, we determine those matters that were of most significance in the audit of the financial statements of the current period and are therefore the key audit matters. We describe these matters in our auditor's report unless law or regulation precludes public disclosure about the matter or when, in extremely rare circumstances, we determine that a matter should not be communicated in our report because the adverse consequences of doing so would reasonably be expected to outweigh the public interest benefits of such communication.

Report on other Legal and Regulatory Requirements

In accordance with the Companies Act 1994, and the Securities and Exchange Rules 2020 and relevant notifications issues by Bangladesh Securities and Exchange Commission, we also report that:

- a) We have obtained all the information and explanations which to the best of our knowledge and belief were necessary for the purpose of our audit and made due verification thereof;
- b) In our opinion, proper books of accounts, records and other statutory books as required by law have been kept by the company so far as it appeared from our examinations of those books and proper returns adequate for the purpose of our audit have been received by us;
- c) The statement of Financial Position, Statement of profit or loss & other Comprehensive Income and Statement of Changes in Equity and Statement of Cash Flows of the Company dealt with by the report are in agreement with the books of account and returns;
- d) The expenditure was incurred for the purpose of the Company's business.

Location, Dhaka Dated: 28 October 2023

Ref: GKC/23-24/A/172

Sultan Moheuddin FCA Enrollment No- 1530 Partner, G. Kibria & Co. Chartered Accountants

DVC: 2311011530AS931769

MK FOOTWEAR PLC. **Statement of Financial Position** As on 30 June, 2023

110 on 50 june, 2020						
Particulars	Notes	30-Jun-2023 BDT	30-Jun-2022 BDT			
Assets		ועם	DD I			
Non-Current Assets:						
Property, Plant and Equipment	5	1,132,951,786	1,219,715,705			
Intangible Assets	6	80,850	115,500			
Investment	7	183,367,500	-			
Right-of-use (ROU) assets	8	10,094,786	10,143,068			
Non-Current Security Deposits	9	1,195,000	1,195,000			
Total Non-Current Assets		1,327,689,922	1,231,169,273			
Current Assets:						
Inventories	10	395,313,603	334,116,920			
Accounts & Other Receivables	11	275,676,676	297,667,172			
Inter-Company Receivable	12	100,326,000	116,876,000			
Advance Income Tax	13	10,659,081	10,814,490			
Cash & Cash Equivalent	14	141,625,186	100,693,633			
Total Current Assets		923,600,546	860,168,215			
Total Assets		2,251,290,468	2,091,337,488			
		2,231,290,400	2,091,337,400			
Equity and Liabilities						
Shareholders' Equity:	1.5	470 472 000	270 472 000			
Share Capital	15	478,472,000	378,472,000			
Fair value Gain/(Loss)	16	149,505,750	111 552 207			
Retained Earnings	17	152,218,606 780,196,356	111,552,297 490,024,297			
		/80,190,330	490,024,297			
Non-Current Liabilities:						
Long Term Loan-Non Current Maturity	18	588,355,429	693,755,685			
Lease liability (non-current portion)	19	6,481,796	6,114,483			
Deferred Tax Liabilities/(Assets)	Annex-V	25,036,042	(1,360,333)			
Total Non-Current Liabilities		619,873,267	698,509,835			
Current Liabilities:	20	4.40.246.244	454 260 454			
Trade and Other Payables	20	140,216,244	171,369,454			
Term Loan-Current Maturity	18	260,823,243	128,283,044			
Lease liability (current portion) Short Term Loan	19 21	1,416,253	2,161,888			
	22	422,832,006	564,313,068			
Liabilities for Expenses Provision for WPPF	23	12,267,659 3,057,205	20,443,473 5,564,995			
Provision for Tax	23 24	10,608,235	10,667,434			
Total Current Liabilities	47	851,220,845	902,803,356			
Total Equity and Liabilities		2,251,290,468	2,091,337,488			
Net Asset Value Per Share	34	16.31	12.95			
ivet asset value rei silale	34	10.31	12.95			

The annexed notes (1 to 47.05) form an integral part of these Financial Statements.

Chairman

Director

Managing Director

Chief Financial Officer Company Secretary

See annexed report of the date

Location: Dhaka Dated: 28 October 2023 Ref:GKC/23-24/A/172

Sultan Moheuddin, FCA Enrollment No- 1530 Partner, G. Kibria & Co. **Chartered Accountants** DVC: 2311011530AS931769

MK FOOTWEAR PLC. Statement of Profit or Loss and Other Comprehensive Income For the year ended 30 June, 2023

Particulars	Notes	2022-2023 BDT	2021-2022 BDT
Revenue	25	824,675,259	1,268,844,877
Cost of Goods sold	26	(706,543,271)	(1,102,472,058)
Gross Profit/(Loss)		118,131,988	166,372,819
Foreign Exchange Gain/(Loss)	27	(3,477,533)	(7,922,403)
Administrative Expenses	28	(15,010,273)	(12,887,197)
Distribution Expenses	29	(7,520,339)	(12,047,008)
Operating Profit/ (Loss)		92,123,844	133,516,211
Non-Operating Income	30	69,264,304	71,276,977
Profit/(Loss) before interest & Tax		161,388,148	204,793,188
Financial Expenses	31	(97,186,848)	(87,928,289)
Profit/(Loss) before WPPF & Tax		64,201,299	116,864,899
Workers' Profit Participation Fund (WPPF)		(3,057,205)	(5,564,995)
Profit/(Loss) before Tax		61,144,094	111,299,904
Income Tax Expenses:		(20,477,785)	(8,210,619)
Current Tax Expense	24	(10,693,160)	(10,605,279)
Deferred Tax (Expenses)/Income	Annex-V	(9,784,625)	2,394,660
Net Profit/(Loss) after Tax		40,666,309	103,089,285
Other Comprehensive Inome:		149,505,750	-
Fair value Gain/(Loss) on Investment	7	166,117,500	-
Deferred Tax (Expenses)/Income	Annex-V	(16,611,750)	-
Total Comprehensive Inome		190,172,059	103,089,285
Basic Earnings Per Share (EPS)	32	1.07	3.19
Diluted Earnings Per Share (DEPS)	32	1.07	3.19

The annexed notes (1 to 47.05) form an integral part of these Financial Statements.

Managing Director

Chief Financial Officer

See annexed report of the date

Location: Dhaka Dated: 28 October 2023 Ref:GKC/23-24/A/172

Sultan Moheuddin, FCA Enrollment No- 1530 Partner, G. Kibria & Co. **Chartered Accountants** DVC: 2311011530AS931769

MK FOOTWEAR PLC. **Statement of Changes in Equity** For the year ended 30 June, 2023

Particulars	Share Share Money Fair Value Capital Deposit Gain/(Loss)				, 1 411				Amount in BDT
Balance as at 01 July, 2022	378,472,000	-	-	111,552,297	490,024,297				
Addition During the Period	100,000,000	-	166,117,500	40,666,309	306,783,809				
Add/(Less) Deferred Tax (Expenses)/Income	-	-	(16,611,750)	-	(16,611,750)				
Balance as at 30 June, 2023	478,472,000	-	149,505,750	152,218,606	780,196,356				

MK FOOTWEAR PLC. **Statement of Changes in Equity** For the year ended 30 June, 2022

Particulars	Share Capital	Share Money Deposit	Retained Earnings	Amount in BDT
Balance as at 01 July, 2021	10,000,000	301,972,000	8,463,012	320,435,012
Addition During the Period	368,472,000	-	103,089,285	471,561,285
Adjusted During the Period	-	(301,972,000)	-	(301,972,000)
Balance as at 30 June, 2022	378,472,000	-	111,552,297	490,024,297

Managing Director

The annexed notes (1 to 47.05) form an integral part of these Financial Statements.

Chief Financial Officer Company Secretary

Location: Dhaka

Chairman

Dated: 28 October 2023 Ref:GKC/23-24/A/172

MK FOOTWEAR PLC. **Statement of Cash Flows** For the year ended 30 June, 2023

Particulars	Notes	2022-2023 BDT	2021-2022 BDT
Cash flows from operating activities:			
Cash Received from Customers and others income	35	891,049,224	1,085,981,691
Cash Paid to Suppliers, employees & others expenses	36	(717,250,455)	(1,024,350,623)
Income tax paid	37	(10,596,950)	(10,752,359)
Net Cash (used in)/generated by operating activities (A)		163,201,819	50,878,709
Cash flows from investing activities:			
Property Plant and Equipment / Capital in Working Progress	38	(8,337,813)	(170,213,365)
ROU Assets		5,951,929	(2,083,589)
Investment		(17,250,000)	-
Inter-Company Receivable		16,550,000	(116,876,000)
Intangible Assets		-	(165,000)
Net Cash used (used in)/generated by investing activities (B)		(3,085,884)	(289,337,954)
Cash flows from financing activities:			
Long term Bank Loan Received/(Re-paid)		27,139,943	28,846,488
Short term Bank Loan Received/(Re-paid)		(141,481,062)	177,991,984
Share Capital/Share Money Deposit Received		100,000,000	66,500,000
Lease Payment		(8,727,046)	(1,296,235)
Financial Expenses		(96,321,363)	(86,226,426)
Net cash flows from financing activities (C)		(119,389,528)	185,815,811
Net changes increase/(decrease) in cash and cash equivalents (A+B+C)		40,726,407	(52,643,434)
Unrealized Foreign Exchange Gain/(Loss)		205,146	9,207,350
Cash & cash equivalents at the beginning of the period		100,693,633	144,129,717
Cash & cash equivalents at the end of the period		141,625,186	100,693,633
Net Operating Cash Flow per share (NOCFPS)	33	4.28	1.34

The annexed notes ($1\ \mbox{to}\ 47.05$) form an integral part of these Financial Statements.

Men molemned Chairman

Managing Director Chief Financial Officer Company Secretary

Location: Dhaka

Dated: 28 October 2023 Ref:GKC/23-24/A/172

MK FOOTWEAR PLC.

Notes, Summary of Significant accounting policies & other explanatory information For the year ended 30 June, 2023

1.00 REPORTING ENTITY

MK Footwear Ltd. was incorporated as a private limited company in Bangladesh on 12 November, 2015 under the Companies Act, 1994 and vide Registration No C-126912/2015. It is a 100% export oriented company. The company converted into public limited company vide Special Resolution in EGM dated May 29, 2022 and duly filed with & passed by RJSC. It has started commercial operation on 02 July, 2020. Bangladesh Securities & Exchange Commission vide letter BSEC/CI/QIO/SC-37/2022/1251 dated 3rd May 2023 MK Footwear PLC. got permission for Qualified Investor Offer by Small Capital Company Rules, 2022.

Address of registered office of the company and factory of the company

Corporate office: The Corporate office of the company is located at Apt-1B, House No-17/A, Road No-3, DOHS Banani, Dhaka-1206

Registered Address: Nayonpur Bazar, Chalkpara, Medical more, Mawna - Dulivita Rd, Mawna Union 1740, Gazipur.

Factory Address: The factory is situated at Nayonpur Bazar, Chalkpara, Medical more, Mawna - Dulivita Rd, Mawna Union 1740, Gazipur.

Nature of business

The company is engaged in the production of all types of quality leather/synthetic footwear and export 100% of its produce to international market.

2.00 Basis of preparation of Financial statements

Significant Accounting Policy for the presentation of the financial Statements

The specific accounting policies selected and applied by the company's management for significant transactions and events that have material effect within the framework of IAS-1 "Presentation of Financial Statements", in preparation and presentation of financial statements have been consistently applied throughout the year and were also consistent with those used in earlier years.

2.01 Corporate financial statements and reporting

This comprises Statement of Financial Position, Statement of Profit or Loss and other Comprehensive Income, Statement of Changes in Equity, Statement of Cash Flows and other explanatory notes covering accounting policies.

This is prepared under the historical cost convention and in accordance with the requirements of the Companies Act, 1994, International Financial Reporting Standards (IFRS) and International Accounting Standards (IASs) adopted by the Institute of Chartered Accountants of Bangladesh (ICAB) and as applicable to this Company.

The Board of Directors are responsible for preparing and presenting the financial statements including adequate disclosures, who approved and authorized for issue of this financial statements.

The preparation of the financial statements in conformity with the International Accounting Standards (IASs) requires Board of Directors to make estimates and assumptions that affect the reported amounts of revenues and expenses, assets and liabilities at reporting date. Due to the inherent uncertainty involved in making estimates, actual result could differ from those estimates.

2.02 Fundamental accounting concepts/ assumptions

The financial statements have been prepared based on Going concern assumption, Consistency concept, Accrual basis and such other convention as required by IAS-1 for fair presentation of financial statements.

2.03 Going concern

The company has adequate resources to continue its operation for the foreseeable future. For this reasons, the directors continue to adopt going concern basis in preparing the accounts. The current credit facilities and resources of the company provides sufficient fund to meet the present requirements of its existing business.

2.04 Compliance with IAS & IFRS

The following IAS is applicable to the financial statements for the year under review:

IAS	Title	Remark
IAS 1	Presentation of Financial Statements	Applied
IAS 2	Inventories	Applied
IAS 7	Statement of Cash Flows	Applied
IAS 8	Accounting policies, Changes in Accounting Estimates & Errors	Applied
IAS 10	Events after the Reporting period	Applied
IAS 12	Income Taxes	Applied
IAS 16	Property, Plant And Equipment	Applied
IAS 19	Employee Benefits	Applied
IAS 21	The Effects of Changes in Foreign Exchange Rates	Applied
IAS 23	Borrowing Costs	Applied
IAS 24	Related Party Disclosures	Applied
IAS 32	Financial Instruments: Presentation	Applied
IAS 33	Earnings Per Share	Applied
IAS 36	Impairment of Assets	Applied
IAS 37	Provision , Contingent Liabilities and Contingent Assets	Applied
IAS 38	Intangible Assets	Applied

The following IFRS is applicable to the financial statements for the year under review:

IFRS	Title	Remark
IFRS 1	First-time Adoption of Bangladesh Financial Reporting Standards	Applied
IFRS 7	Financial Instruments: Disclosures	Applied
IFRS 8	Operating Segments	Not Applicable
IFRS 9	Financial Instruments	Applied
IFRS 15	Revenue From Contracts with Customers	Applied
IFRS 16	Leases	Applied

2.05 Reporting period

The period of the financial statements covers from 01 July, 2022 to 30 June, 2023

2.06 Comparative information and rearrangements thereof

In accordance with the provisions of IAS- 1: "Presentation of Financial Statements", Comparative information that is available has been disclosed for all numerical information in the financial statements and also the narrative and descriptive information where it is relevant for understanding of the current period's financial statements.

Comparative figures have been re-arranged wherever considered necessary to ensure better comparability with the current period without causing any impact on the profit and value of assets and liabilities as reported in the financial statements. Interest expenses are paid for obtaining financial resource and as such managment decided to disclose it under Financing Activities of Statement of Cash Flows.

2.07 Offsetting

An entity shall not offset assets and liabilities or income and expenses, unless required or permitted by IFRS.

2.08 Leases

An entity shall assess a lease if the contract conveys the right to control the use of an identified asset for a period of time in exchange for consideration. In line with IFRS-16 Leases, an entity shall determine the lease term as the non-cancellable period of a lease together with both:

- I. Period covered by the option to extend the lease and;
- II. Period covered by the option to terminate the lease.

Initial measurement of right of use asset shall be measured at cost and subsequently either by fair value or follow revaluation model See Annex-III & Note 8)

IFRS-16 leases has not been applied for Generator Rent and Factory Rent as these lease are for short term lease as per para 5 of IFRS-16

2.09 Events after the reporting period

In Compliance with the requirements of IAS 10 Events After the Reporting Period that Period that provide additional information about the company's position at the reporting date are reflected in the financial statements and events after the reporting period that are not adjusting events are disclosed in the notes when material.

2.10 Functional and presentational (Reporting) currency

The financial statements are prepared and presented in Bangladesh Currency (Taka), Which is the company's functional currency. All financial information presented have been rounded off to the nearest Taka except where indicated otherwise.

2.11 Comparative information and rearrangement thereof

Comparative figures have been re-arranged wherever considered necessary to ensure better comparability with the current year without causing any impact on the profit and value of assets and liabilities as reported in the financial statements.

2.12 Use of estimates and judgments

The preparation of financial statements requires management to make judgments, estimates and assumptions that affect the reported value of assets, liabilities, income and expenses . The estimates and associated assumptions are based on historical experience and various other factors that are believed to be reasonable under the circumstances, the result of which forms the basis of making the judgments about the carrying values of assets and liabilities that are not readily apparent from other sources. Actual results may differ from these estimates. However, the estimates and underlying assumptions are revised when there is material impact on the financial results of the company.

2.13 Approval of these Financial Statements by Board of Directors

The Board of Directors has approbed these Financial Statemetrs on 28 October 2023.

2.14 Regulatory Compliance

The financial Statements have been prepared in compliance with the following laws and regulations:

The Companies Act, 1994

The Bangladesh Securities and Exchange Rule, 1987

The Bangladesh Securities and Exchange Commission Act, 1993.

The Income Tax Act, 2023

The Income Tax Rules, 2023

The Value Added Tax (VAT) Supplementary Duty Act, 2012

2.15 Summary of significant accounting policies

The specific accounting policies selected and applied by the company's directors for significant transactions and events that have material effect within the framework of IAS-1 "Presentation of Financial Statements", in preparation and presentation of financial statements have been consistently applied throughout the year and were also consistent with those used in prior periods.

For a proper understanding of the financial statements, these accounting policies are set out in one place as prescribed by the IAS-1 "Presentation of Financial Statements". The recommendations of IAS-1 relating the format of financial statements were also taken into full consideration for fair presentation.

2.16 Recognition of Property, Plant & Equipments

Property, Plant & Equipments have been stated at cost less accumulated depreciation (Written down value). The cost of acquisition comprises of purchase price, including import duties and non-refundable Taxes and any directly attributable cost of bringing the assets to its working condition for its intended used. Expenditure incurred after the assets have been put into operation, such as repairs and maintenance is normally charged off as revenue expenditure in the period in which it is incurred. In situation where it can be clearly demonstrated that expenditure has resulted in an increase in the future economic benefit expected to be obtained from the use of the fixed assets, the expenditure is capitalized as an additional cost of the assets.

On retirement or otherwise disposal of fixed assets, the cost and accumulated depreciation are eliminated and any gain or loss on such disposal is reflected in the income statement which is determined with reference to the net book value of assets and the net sales proceeds.

2.17 Depreciation on Property, Plant & Equipments

Depreciation on all Property, Plant & Equipments is computed using the reducing balance method so as to write off the assets over their expected useful life from the date when the corresponding assets are available for use as per management intention. No depreciation have been charged after the date of retirement.

After considering the useful life of assets as per IAS-16, the annual depreciation rates have been applied as under which is considered reasonable by the management.

Category of fixed assets	Rate of Depreciation
Land and Land Development	0%
Building & Other Civil Constructions	5%
Plant & Machineries	10%
Electrical Equipments & Installations	10%
Solar Power Plant	10%
Fire Fighting Equipments & Installation	10%
Furniture & Fixture	10%
Motor Vehicles	20%

2.18 Revenue recognition

The core principle of IFRS 15 is that an entity will recognise revenue to depict the transfer of promised goods or services to customers in an amount that reflects the consideration to which the entity expects to be entitled in exchange for those goods or services. This core principle is delivered in a five-step model framework:

- a. Identify the contract(s) with a customer
- b. Identify the performance obligations in the contract
- c. Determine the transaction price
- d. Allocate the transaction price to the performance obligations in the contract
- e Recognise revenue when (or as) the entity satisfies a performance obligation.

2.19 Liabilities for expenses and other payables

Liabilities are recognized for the goods and services received, whether paid or not for those goods and services. Payables are not interest bearing and are stated at their nominal value.

2.20 Inventories

Inventories are stated at the lower of cost and net realizable value. Cost is determined using the Average Cost method. The cost of finished goods and work in progress comprises raw materials, direct labour, other direct costs and related production overheads (based on normal operating capacity). It excludes borrowing costs. Net realisable value is the estimated selling price in the ordinary course of business, less applicable variable selling expenses.

Impairment of Inventories

Impairment of inventory is made as and when inventory became obsolete or unusable or for slow moving items for which the management of the company is giving decisions from time to time. Based on sales cycle of slow-moving items, the sales prices of the products may decrease over time. The management of the Company reviews the carrying amounts of its inventory (Balance Sheet Date) to determine whether there is any indication of impairment in accordance with IAS-2: 'Inventories'. When the sales price moves below the inventory cost prices, the loss on sales is recognized immediately in the Financial Statements. However, the management was confident, buyer will be received all the goods as per sales contract, no indication of impairment of inventory during the year; and as such, no adjustment was given in the Financial Statements for impairment.

Obsolete and Damaged Inventory

The Company policy for damaged or obsolete items of inventory is to write down their recoverable amount and charge them as an expense in the cost of goods sold (COGS) account in the relevant year. In the financial statement as of 30.06.2023, the company did not account for any write-down of inventory due to damage or obsolescence. During the year-end count by the management team, no such item of inventory was identified that might fall under obsolete/damaged criteria. The company conducted yearend inventory count held at 30/06/2023 as per accepted guideline set by management. A management expert team consisting of members with adequate knowledge & expertise was engaged in counting and valuation of inventory. The breakdown of the components of inventory is disclosed in note no 10. As per accepted practice within the industry, management has made adequate declaration regarding the value & quantity of inventory as at 30/06/2023"

2.21 Cash and Cash Equivalents

Cash in hand and cash at banks have been considered as Cash and Cash Equivalents for the preparation of these financial statements, which were held and available for use by company without any restriction and there was no significant risk of changes in value of the same.

2.22 Statements of Cash Flows

Statement of Cash Flows is prepared principally in accordance with IAS-7 "Statement of Cash Flows" and the cash flows from the operating activities have been presented under direct method.

2.23 Accounting Policies, Changes in Accounting Estimates and Errors

Changes in accounting policies:

An entity shall change an accounting policy only if the change:

- (a) is required by an IFRS; or
- (b) results in the financial statements providing reliable and more relevant information about the effects of transactions, other events or conditions on the entity's financial position, Financial performance or cash flows.

2.24 Borrowing Costs

Borrowing costs directly attributable to the acquisition, construction or production of an asset that necessarily takes a substantial year of time to get ready for its intended use or sale are capitalised as part of the cost of the asset. All other borrowing costs are expensed in the year in which they occur. Borrowing costs consist of interest and other costs that an entity incurs in connection with the borrowing of funds.

2.25 Income-Tax Expense

Current Tax

Income tax is calculated and provision is made in compliance with the provisions of Finance Act, 2023 and the Income Tax Act, 2023.

Deferred Tax

Deferred tax arises due to temporary difference deductible or taxable for the events or transactions which is recognized in the statement of profit or loss and other comprehensive income. A temporary difference is the difference between the tax base of an asset or liability and its carrying amount, reported amount in the statement of financial position. Deferred tax assets or liability is the amount of income tax recoverable or payable in the future periods recognized in the current year as per IAS 12- Income tax.

2.26 Foreign Currency Transaction

Foreign currency transactions are recorded, on initial recognition in the functional currency at the spot exchange rate ruling at the transaction date.

At the end of each reporting period, in compliance with the provision of IAS 21: The Effects of Changes in Foreign Exchange Rates, are determined as under :

- (a) Foreign currency monetary items are translated using the closing rate.
- (b) Non-monetary items that are measured in terms of historical costs in a foreign currency are translated using the exchange rate at the date of the transaction.
- (c) Non-monetary items that are measured at fair value in a foreign currency is translated using the exchange rate at the date when the fair value is determined.

Exchange differences arising on the settlement of monetary items or on translating monetary Items at rate different from those at which they were translated on initial recognition during the period or in previous financial statements is recognized in profit or loss in the period in which they arise.

3.00 Related party disclosures

IAS 24 Related Party Disclosures requires disclosures about transactions and outstanding balances with an entity's related parties. The standard defines various classes of entities and people as related parties and sets out the disclosures required in respect of those parties, including the compensation of key management personnel.

The details of related party transactions have been diclosed in Note - 41.00

4.00 Financial Instruments

A financial instrument is any contract that gives rise to financial assets and a financial liability or equity instrument of another entity.

Financial assets

Financial assets of the company include cash and cash equivalents, accounts receivable, other receivables and equity instrument of another entity. The company initially recognized receivable on the date they are originated. All other financial assets are recognized initially on the date at which the company becomes a party to the contractual provision of the transaction. The company derecognizes a financial asset when, and only when the contractual rights or probabilities of receiving the cash flows on the financial assets in a transaction in which substantially all the risk and rewards of ownership of the financial assets are transferred.

As per requirements of IFRS 9: Classification and measurement of investment in equity instruments depend on how these are managed (the entity's business model) and their contractual cash flow characteristics. Based on these factors, it would generally fall either under 'at fair value through profit and loss account' or under 'at fair value through other comprehensive income' where any change in the fair value (measured in accordance with IFRS 13) at the year-end is taken to the profit and loss account or other comprehensive income, respectively. The Company has recognized investments in shares which are on a quoted market are designated at fair value (market price) through other comprehensive income (FVTOCI). Gains or Losses arising from a change in the fair value of such financial assets are recognized in other comprehensive income. Market value is determined by taking the closing price of the securities at the Dhaka Stock Exchange Ltd. as of financial position date; and Stock dividend (Bonus shares) are added with existing shares with at zero cost which results in decrease of per unit cost price of the existing shares. However, bonus shares are shown at fair value on the statement of financial position date. Investment in non-marketable securities have been valued at cost.

Financial liability

Financial liabilities are recognized initially on the transaction date at which the company becomes a party to the contractual provisions of the liability. The company derecognizes the financial liabilities when its contractual obligations are discharged or cancelled or expired. Financial liabilities includes payable for expense, liability for capital expenditure and other current liabilities.

4.01 Earnings Per Share & Diluted Earning Per Share

Earnings Per Share

This has been calculated in compliance with the requirement of IAS-33: Earnings per share by dividing the net earnings attributable to the share holders by the weighted average number of ordinary shares outstanding during the year.

Basic Earnings per share (Numerator / Denominator)

Earnings (Numerator)

This represents earning for the year attributable to ordinary shareholders

No. of ordinary shares (Denominator)

This represents weighted average number of ordinary share outstanding during the year.

Diluted Earning Per Share:

Diluted earnings per share (diluted EPS) calculates a company's earnings per share if all convertible securities were converted.

Dilluted Earning per Share=Net Income/Weighted number of Share

4.02 Impairment of Assets

I) Financial Assets

Accounts receivable and others receivables are assessed at each reporting date to determine whether there is any objective evidence of impairment. Financial assets are impaired if objective indicates that a loss event has occurred after the initial recognition of the asset and that the loss event had a negative effect on the estimated future cash flow of that asset, that can be estimated reliably. Objective evidence that financial assets are impaired can include default of delinquency by a debtor, indicates that a debtor of issuer will enter bankruptcy etc. No such impairment has been raised till the reporting date.

II) Non-Financial assets

An asset is impaired when its carrying amount exceeds its recoverable amount. The company assesses at each reporting date whether there is any indication that an asset may be impaired. If any such indication exits, the company estimates the recoverable amount of the asset. The recoverable amount of an asset is the higher of its fair value less cost to sell and its value in use. Carrying amount of the assets is reduced to its recoverable amount by recognizing an impaired loss is recognized immediately in statement of comprehensive income unless the asset is carried at revalued amount. Any impaired loss of a revalued asset shall be treated as a revaluation decrease. No such impairment has been raised till the reporting date.

4.03 Provision , Contingent Liabilities and Contingent Assets

Contingent Liabilities and Contingents Assets are present or possible obligations or on liabilities or assets, arising from past events and existence of which depends upon the occurrence or non-occurrence of one or more uncertain future events which are not within the control of the company or which amount of the obligations cannot be measured with sufficient reliability, in accordance with IAS-37 .

4.04 Intangible Assets

In Compliance with the requirements of IAS-38: Intangibles Assets

The following terms are used in this Standard with the meaning spacified:

Amortization is the systematic allocation of the depreciable amount of an intangible asset over its useful life.

An asset is a resource:

- (a) controlled by an entity as a result as past events; and
- (b) From which future economic benefits are expected to flow to the entity.

An intangible asset shall be recognized if, and only if:

- (a) it is probable that the expected future economic benefits that are attributable to the asset will flow to the entity and
- (b) the cost of the asset can be measured reliably

4.05 Financial statements comprises

- a) Statement of Financial Position as on 30 June 2023
- b) Statement of Profit or Loss and Other Comprehensive Income for the year ended 30 June 2023
- c) Statement of Cash Flows For the year ended 30 June 2023
- d) Statement of Changes in Equity as on 30 June 2023
- e) Notes to the financial statements as on 30 June 2023

4.06 Employee Benefits

The company maintains defined benefit plan for its eligible permanent employees. The eligibility is determined according to the terms and conditions set forth in the respective deeds.

The company has accounted for and disclosed employee benefits in compliance with the provisions of IAS-19: Employee Benefits.

The cost of employee benefit is charged off as revenue expenditure in the period to which the contributions relate.

The company's employee benefits include the following:

Worker's Profit & Participation Fund

The company has decided to provide 5% WPPF on net profit before tax as per chapter-15 of Labor Law 2006 as ammended upto 2013.

Short Term Employee Benefits

These includes better working conditions in line with overseas customer's requirement, Day care center, Health care facility, Transportation for admin and management employee, Advance against salary, Festival bonus etc. Obligations for such benefits are measured on an undiscounted basis and are expensed as the related service is provided. This period company provide salary & wages and director remuneration BDT 18,65,37,697.

4.07 Risk Factors and Management's Perceptions about the Risks

The Company is operating in an industry involving both external and internal risk factors having direct as well as indirect effects on its business, result of its operations and financial condition, as follows:

I. Interest rate risks

Interest rate is concerned with borrowed funds of short term & long-term maturity. Interest rate risk is the risk that the company faces due to unfavorable movements in the interest rates. Volatility in money market & increased demand for loans/ investment funds raise the rate of interest. A change in the government's policy also tends to increase the interest rate. High rate of interest enhances the cost of fund of a company. Such rises in interest rates however mostly affect companies having floating rate loans.

Management perception

The Company maintains a reasonable debt/ equity ratio; and accordingly, adverse impact of interest rate fluctuation will not adversely affect the Company's performance as the Company emphasizes on equity base financing to reduce the dependency on borrowing. Therefore, management perceives that the fluctuation of interest rate on borrowing would have little impact upon the performance of the Company.

II. Exchange rate risks

If exchange rate increases against local currency opportunity is created for getting more revenue against sale in local currency. On the other hand, if exchange rate goes down, margin is squeezed in local currency.

Management perception

The products of the company are sold in foreign currency and payment for raw materials are made mostly in foreign currency. Therefore, volatility of exchange rate will have little impact on profitability of the Company.

III. Input Cost Risks

Input cost risk is the risk of a business when procuring materials or commodities in high global demand. Increasing demand and supply shortages create volatility in these commodity values; and therefore, the timing, quantity and price of purchase must be closely planned.

Management perception

Management of the Company would hedge their exposure to input price volatility by adjusting its selling price.

MK FOOTWEAR PLC. Note to the Financial Statement As on and For the year ended 30 June, 2023

As on and For the year ended 30 June, 2023			
	Particulars	30-Jun-2023 BDT	30-Jun-2022 BDT
5	Property, Plant & Equipment		
	Cost		
	Opening Balance	1,385,674,462	1,006,661,718
	Addition during the year	8,337,813	379,012,744
		1,394,012,275	1,385,674,462
	Disposal during the year	-	-
		1,394,012,275	1,385,674,462
	Accumulated Depreciation		
	Opening Balance	165,958,757	75,536,514
	Addition during the year	95,101,732	90,422,243
		261,060,489	165,958,757
	Written Down Value (WDV)	1,132,951,786	1,219,715,705
	Details are in Annex-I		
6	Intangible Asset		
U			
	Cost	4.55.000	
	Opening Balance	165,000	165,000
	Addition during the year	165,000	165,000
	Disposal during the year	165,000	165,000
	Disposar during the year	165,000	165,000
	Accumulated Depreciation	100,000	100,000
	Opening Balance	49,500	-
	Addition during the year	34,650	49,500
		84,150	49,500
	Written Down Value (WDV)	80,850	115,500
	Details are in Annex-II	00,030	113,300
7	Investment		
	Legacy Footwear Ltd.:		
	Cost (1,725,000 no. share having 10 Tk. cost Per share)	17,250,000	-
	Fair Value Gain/(Loss)	166,117,500	-
	Market value (1,725,000 no. share having market value of		
	106.3 Tk. Each)	183,367,500	-
8	Right-of-use (ROU) assets		
	Opening balance	10,143,068	1,572,340
	Addition during the year	10,265,884	9,763,589
	Paid off during the year	(8,217,813)	-
		12,191,139	11,335,929
	Depreciation during the year	(2,096,353)	(1,192,861)
	Closing balance	10,094,786	10,143,068
	_	10,071,700	10,110,000
	Details are in Annex-III		

	Particulars	30-Jun-2023 BDT	30-Jun-2022 BDT
9	Non-Current Security Deposits		
	Security Deposit-REB	1,000,000	1,000,000
	Advance for Office Rent	195,000	195,000
		1,195,000	1,195,000
10	Inventories		
	Material	126,729,191	105,006,598
	Work-in-Process	62,977,494	47,976,262
	Finished Goods	202,702,263	178,821,585
	Stores & Spares	2,904,655	2,312,475
		395,313,603	334,116,920

- a) Quantity reconciliation of products were done properly.
- b) The valuation of closing inventory has been made on the basis of lower of cost and net realizable value as per IAS-2.
- c) The company has conducted a test (physical verification/stock taking) of above inventories as on $30\,\mathrm{June}$, 2023

11 Accounts & Other Receivables:

recounts & other receivables.		
Trade Receivables (*)	209,040,866	281,513,812
Interest Receivable	10,733	-
Incentive Receivable	66,625,077	16,153,360
	275,676,676	297,667,172

The above receivables are considered good for which no provision for expected credit loss has been recognised in the financial statements.

(*) Details of Trade Receivables are in Annex VI

Clas	Classification schedule as required by Schedule XI of Companies Act 1994 is as follows:		
I)	Debts considered good and in respect of which the company is fully secured.	275,676,676	297,667,172
II)	Debts considered good for which the company holds no security other than the debtors personal security and	-	-
III)	Debts considered doubtful or bad.	-	-
IV)	Debts due by directors or other officers of the company or any of them either severally or jointly with any other person or Debts due by firms or private companies respectively in which any director is a partner or a director or a member to be separately stated.	-	-
V)	Debts due by companies under the same management to be disclosed with the names of the companies.	-	-
VI)	The maximum amount due by directors or other officers of the company at any time during the year to be shown by way of a note.	-	-

	Particulars	30-Jun-2023 BDT	30-Jun-2022 BDT
	Aging of Accounts Receivable is given below:		
	Particulars		
	1-3 Months	142,271,416	272,171,976
	3-6 Months	29,982,735	-
	More than 6 Months	103,422,525	9,341,836
		275,676,676	281,513,812
12	Inter-Company Receivable		
	Moynakuti Agro Industries Limited	100,326,000	116,876,000
		100,326,000	116,876,000
	The above represent interest free loan provided to the	above related ent	ity as temporary

The above represent interest free loan provided to the above related entity as temporary arrangement which will be payable on demand. The related entity is the private limited company. MK FOOTWEAR PLC. was given the loan to Moynakuti Agro Industries Limited (private limited company) before converted into public limited company dated 29 May 2022. To comply with the requirement of Bangladesh Securities and Exchange Commission notification No. SEC/CMMRRCD/2006-159/Admin/02-10 dated 10 September 2006 the management of the company has decided not to provide any further loan to any of its related entity and has taken steps to realize the receivable as soon as possible.

13	Advance Income Tax		
	Opening Balance	10,814,490	2,870,576
	Addition during the year (note 13.1)	10,596,950	10,752,359
		21,411,440	13,622,935
	Adjustment made during the year	(10,752,359)	(2,808,445)
	Closing Balance	10,659,081	10,814,490
13.1	Tax paid during the year		
	Tax paid on Cash Incentive Income	1,871,000	5,511,300
	Tax paid on Motor Vehicle	-	150,000
	Tax paid on Interest Income	10,000	-
	Tax Paid on Export realization/Advance against Export	8,715,950	5,091,059
		10,596,950	10,752,359
14	Cash and Cash Equivalents:		
	Cash in Hand	140,009	645,201
	Brac Bank, CD A/C 10001	100,056,379	<u>-</u>
	Standard Bank, CD A/C 805	3,767	-
	FDR (IPDC)	1,200,000	-
	Short Notice Deposit A/c- 18024000235	4,168	13,981
	FBR Margin Account	19,959,954	22,585,399
	Sundry Deposit Account	1,758,004	1,900,000
	Rupali Bank Ltd, FC A/c No - 18027005037	18,494,952	60,281,453
	Southeast Bank Ltd, CD A/c No - 211100048890	5,387	1,756,361
	Rupali Bank Ltd, CD A/C No-20009691	2,566	13,511,238
		141,625,186	100,693,633

Cash in hand was physically verified by the Auditor. Bank balances were reconciled & confirmed.

	Particulars	30-Jun-2023 BDT	30-Jun-2022 BDT
15	Share Capital:		
	Authorized Share Capital:		
	100 000 000 Ondinger shares @ of Th 10 / oach	1,000,000,000	1,000,000,000
	100,000,000 Ordinary shares @ of Tk. 10/- each	1,000,000,000	1,000,000,000

The authorized capital of the company has been increased to BDT 100.00 crore vide Extra Ordinary Resolution in EGM dated March 28, 2022 and duly filed with & passed by RJSC.

Issued, Subscribed and Paid-up Capital:

47,847,200 Ordinary shares @ of Tk. 10/- each fully paid in cash

478,472,000	378,472,000
478,472,000	378,472,000

	30 June, 2023			
	No. of Shares Value of Shares % of Shares			
Sponsors & Directors	24,467,200	244,672,000	51.14%	
Placement Shareholder	13,380,000	133,800,000	27.96%	
Institute	3,277,077	32,770,770	6.85%	
General Public	6,722,923	67,229,230	14.05%	
Total	47,847,200	478,472,000	100.00%	

	30 June, 2022		
	No. of Shares	% of Shares	
Sponsors & Directors	24,467,200	244,672,000	64.65%
Placement Shareholder	13,380,000	133,800,000	35.35%
Total	37,847,200 378,472,000		100%

Bangladesh Securities & Exchange Commission vide letter No. SEC/CI/QIO/SC-37/2022/1251, dated 3rd May 2023 permitted MK Footwear PLC. under Qualified Investor Offer by Small Capital Company Rules, 2022 to increase paid up capital by Tk. 100,000,000 through issue of 10,000,000 number of ordinary share having face value of Tk. 10 per share.

16 Fair Value Gain/(Loss)

	rectionly (2000) during the year	152,218,606	111,552,297
	Net Profit/(Loss) during the year	40,666,309	103,089,285
	Opening Balance	111,552,297	8,463,012
17	Retained Earnings		
	Closing Balance	149,505,750	
	riddy (Bess) Deferred Tax (Expenses)/ income	(16,611,750)	
	Add/(Less) Deferred Tax (Expenses)/Income		
	Less Adjustment duringthe year	-	
		166,117,500	
	Add: Addition during the year	166,117,500	
	Opening Balance	-	

Particulars	30-Jun-2023 BDT	30-Jun-2022 BDT
18 Long Term Loan-Non Current Maturity:		
Project Loan, A/c No - 18067000284	580,118,061	556,121,671
Project Loan, A/c No - 18067000201	215,744,957	197,083,975
IDCP (Interest During Construction Period)	46,100,610	60,648,606
Block Interest	7,215,044	8,184,477
	849,178,672	822,038,729
Less: Transfer to term loan-current maturity	(260,823,243)	(128,283,044)
	588,355,429	693,755,685

Disclosure about long term loan -As per Schedule XI, Part I, Para-a (4) of the Company Act,

Particulars	Project Loan (18067000284)	Project Loan (18067000201)		
Purpose	Import Brand New Machine	Import Brand New Machine and Construction of Factory Building		
Tenure:	Ten Years from the date of disbursement			
Repayment:	From proceed realization	From proceed realization		
Rate of Interest:	9%	9%		
Security:	Imported Machineries, Projects Land and Building	350.88 decimal land and Building and Machineries of that Land located Dhonua (Muaza), Shrepur, Gazipur,		

19 Lease liability

Lease Hability		
Opening balance	8,276,371	1,641,686
Addition during the year	8,000,000	7,680,000
Finance cost	348,724	250,920
	16,625,095	9,572,606
Rent paid	(8,727,046)	(1,296,235)
Closing balance	7,898,049	8,276,371
Allocated to:		
Non-current liabilities	6,481,796	6,114,483
Current liabilities	1,416,253	2,161,888
	7,898,049	8,276,371

Details are in Annex-IV

Particulars		30-Jun-2023 BDT	30-Jun-2022 BDT
20	Trade and Other Payables		
	Advance Against Export(**)	24,491,844	66,018,250
	Trade Payable (*)	115,724,400	105,351,204
		140,216,244	171,369,454

- (*) Details of Trade Payable are in Annex VII
- (**) Advance against Export represent, amount received in advance for sales contract against which no product is delivered during the year.

21 Short Term Loan

	422,832,006	564,313,068
COVID 19 Stimulus Funds Workers Salary	17,053,776	20,331,461
OD against Cash Incentive (33)	8,067,582	-
OD against Cash Incentive (32)	26,434,769	-
Purchase Against Documents (PAD)	29,148,512	124,395,204
Export Development Fund (EDF)	165,363,214	250,764,089
COVID 19 Revolving Refinance Scheme	24,513,428	23,865,572
Cash Credit Hypothecation	152,250,725	144,956,742
Short rerin boun		

Particulars	Cash Credit Hypothecation	COVID 19 Revolving Refinance Scheme COVID 19 Stimulus Funds Workers Salary	
Purpose	Import Raw Material	Working Capital	Working Capital
Tenure	One year	One year	One year
Repayment	ent Export Bill Collection and Company's own fund a		Export Collection and Fund
Rate of Interest	9%	9%	9%
Security	Original Export Master Letter of Credit (L/C)	Stock Inventory	Stock Inventory

22 Liabilities for Expenses

23

Audit Fee	345,000	345,000
Electricity Bill	664,624	1,775,645
Generator Rent	-	380,000
Factory Rent	-	760,000
Directors' Remuneration	1,799,000	399,000
Salary & Wages Payable	9,119,132	15,460,748
TDS and VDS Payable	339,903	1,323,080
	12,267,659	20,443,473
Provision for WPPF		
Opening Balance	5,564,995	-
Add Addition During the Period	3,057,205	5,564,995
0	3,037,203	0,001,550
Less Paid During the Period	(5,564,995)	-

		30-Jun-2023	30-Jun-2022
	Particulars	BDT	BDT
24	Provision for Income Tax		
	Opening Balance	10,667,434	2,870,600
	Addition during the year:		
	Tax on Business income (note 24.1)	8,715,950	5,091,059
	Tax on other income (note 24.2)	1,892,285	5,514,220
	Prior year Adjustment	84,925	12.455.050
	Doid / A divisted divising the years	21,360,594	13,475,879
	Paid/Adjusted during the year	(10,752,359)	(2,808,445)
		10,608,235	10,667,434
24.1	Tax on Business Income		
	Net Profit before Tax	61,144,094	111,299,904
	Less: Other income	(69,264,304)	(71,276,977)
	Less: Unrealised Foreign Exchange gain/(Loss)	(1,310,170)	(10,206,238)
		07 40 4000	00.4=4=40
	Add: Accounting Depreciation & Amortization	95,136,382	90,471,743
	Add: WPPF	3,057,205	5,564,995
	Less: WPPF (paid)	(5,564,995)	· · ·
	Less: Tax Depreciation	(95,800,170)	(188,216,516)
	Taxable Business income	(12,601,958)	(62,363,089)
	Tax rate on Business Income	12%	12%
	Tax on Business Income (A)	-	-
	TDS on Export received (B)	8,715,950	5,091,059
	Tax on Gross receipt (C) @ 0.2618% (12/27.5*.6)	2,340,334	3,508,439
	Tax liabilities on business income (Higher of A, B,&C)	8,715,950	5,091,059
	Un-used Tax Loss:		
	Opening Balance	130,639,697	68,276,608
	Addition during the year	12,601,958	62,363,089
		143,241,655	130,639,697
	Less: use of unused tax	-	-
	Un-used Tax Loss	143,241,655	130,639,697
24.2	Tax on other Income		
	Tax on Cash Incentive Income	1,871,000	5,511,300
	Tax on Interest income @ 27.5%	21,285	2,920
		1,892,285	5,514,220
	Tax on Cash Incentive Income:		
	Opening Incentive Receivable	16,153,360	-
	Cash Incentive Income	69,186,905	71,266,360
	Less: Unrealized during the year	(66,625,077)	(16,153,360)
	Cash Incentive Received during the year	18,715,188	55,113,000
	Income Tax Rate	10%	10%
	Tax on Cash Incentive Income	1,871,000	5,511,300

	Doubleslave	2022-2023	2021-2022
	Particulars	BDT	BDT
25	Revenue		
	Export Sale	821,421,417	1,268,844,877
	Export-Sample	3,253,842	-
		824,675,259	1,268,844,877
26	Cost of Goods Sold		
	Material Consumed (note 26.01)	452,706,708	808,153,215
	Manufacturing Overhead (note 26.02)	292,718,474	318,051,560
		745,425,181	1,126,204,775
	Opening Work in Process	47,976,262	25,380,529
		793,401,443	1,151,585,304
	Closing Work in Process	(62,977,494)	(47,976,262)
		730,423,949	1,103,609,042
	Opening Finished Goods	178,821,585	177,684,601
	Cost of Goods available for sale	909,245,534	1,281,293,643
	Closing Finished Goods Cost of Sales	(202,702,263) 706,543,271	(178,821,585)
		700,343,271	1,102,472,058
26.01	Material Consumed	10= 00 (=00	101 == 0001
	Opening Stock	105,006,598	104,758,321
	Add: Purchase during the year	474,429,301	808,401,492
	Less: Closing Stock	(126,729,191)	(105,006,598)
26.02	Manufacturing Orientacida	452,706,708	808,153,215
26.02	Manufacturing Overheads	456.262.406	404 524 205
	Wages & Salaries	176,262,496	184,534,205
	Depreciation Electricity Bill	93,936,651	89,691,398
	Electricity Bill Generator Rent	9,630,821 4,000,000	21,778,230 4,440,000
	Factory Rent	4,000,000	6,700,000
	Fuel & Lubricant	1,983,118	2,080,453
	Repairs & Maintenance	1,021,831	1,260,307
	Workers Tiffin	2,668,531	2,910,108
	Loading Unloading	839,157	1,186,869
	Medical & Welfare	78,711	137,139
	Workers' Transportation	306,927	604,516
	Inspection Expenses	119,060	1,087,146
	Conveyance	151,161	524,443
	Internet Bill	177,702	90,167
	Mobile Bill	100,967	50,215
	Fire Extinguishing Expenses	124,073	50,070
	Training Expenses	5,000	289,700
	Insurance	1,210,114	-
	Others	102,154	636,594
		292,718,474	318,051,560
27	Foreign Exchange Gain/(Loss)		
2,	Realised FC Gain/(Loss)	(4,787,703)	(18,128,641)
	Unrealised FC Gain/(Loss)	1,310,170	10,206,238
		(3,477,533)	(7,922,403)

		2022-2023	2021-2022
	Particulars	BDT	BDT
28	Administrative Expenses Salaries & Allowances	4 720 220	4 227 250
		4,720,329	4,227,350
	Depreciation on ROU assets	1,925,255	1,192,861
	Directors' Remuneration	3,600,000	3,500,000
	Registration & Renewal	831,811	142,706
	RJSC Expenses	40,000	1,314,321
	Depreciation	1,336,179	730,845
	Amortization of Intangible Assets	34,650	49,500
	Audit Fees	345,000	345,000
	Conveyance	66,571	103,787
	Entertainment	27,223	69,698
	Vehicle Expenses	37,500	646,321
	Stationery	117,081	218,392
	Postage & Courier Service	29,373	74,783
	Electricity Bill	111,864	74,452
	Telephone, Mobile and Internet	55,211	32,000
	IPO Expenses	1,644,683	-
	Others	87,543	165,181
		15,010,273	12,887,197
29	Distribution Expenses		
	Conveyance	50,125	105,603
	Entertainment	42,142	92,827
	Export Expenses	5,349,788	9,742,548
	Salaries & Allowances	1,954,872	1,856,400
	Stationeries	123,412	249,630
		7,520,339	12,047,008
30	Non-Operating Income		
30	Non-Operating Income Cash Incentive	69,186,905	71 266 260
			71,266,360
	Interest Income	77,399	10,617
		69,264,304	71,276,977
31	Financial Expenses		
	Export Bill Realization Expenses/Income	516,761	1,450,943
	Interest on Short Term Loan	25,190,029	16,889,800
	Bank Charges & Commissions	1,293,962	570,366
	Finance costs-lease liability	348,724	250,920
	Interest on Long Term Loan	69,837,372	68,766,260
		97,186,848	87,928,289

	2022-2023 BDT	2021-2022 BDT
32 Earning per share (EPS)		
Basic earnings per share		
Profit after tax	40,666,309	103,089,285
Profit attributable to ordinary shareholders	40,666,309	103,089,285
Total weighted average number of shares outstanding during the year	38,121,173	32,308,570
Basic earnings per share (Tk 10/= per Share)	1.07	3.19
Diluted earnings per share:		
Profit attributable to ordinary shareholders	40,666,309	103,089,285
Weighted-average number of ordinary shares outstanding during the year	38,121,173	32,308,570
Diluted potential number of ordinary shares	-	-
Total number of shares as dilutive potential ordinary shares	38,121,173	32,308,570
Diluted earnings per share (Tk 10/= per Share)	1.07	3.19

Weighted-average number of ordinary shares outstanding during the year

Particulars	Amount	No of Days use capital	No Day in a year	Weight	Price per Share	weighted number of share
Share Capital	378,472,000	365	365	1.00	10	37,847,200
New Share issue	100,000,000		365	0.03	10	273,973
Total	478,472,000					38,121,173

33 Net Operating Cash Flow per Share (NOCFPS)		
Net Operating Cash Flow	163,201,819	50,878,709
Total weighted average number of shares outstanding during the year	38,121,173	37,847,200
Potential No. of Share for Share Money Deposit	-	-
Total No of Share to Calculate Net Asset Value Per Share	38,121,173	37,847,200
Net Operating Cash Flow per share	4.28	1.34
34 Net Asset Value Per Share (NAVPS)		
Shareholders' Equity	780,196,356	490,024,297
No. of Share for Share Capital	47,847,200	37,847,200
Total No of Share to Calculate Net Asset Value Per Share	47,847,200	37,847,200
NAVPS (Net Asset Value Per Share)	16.31	12.95
35 Cash Received from Customers and others income		
Revenue	824,675,259	1,268,844,877
Foreign Exchange Gain/(Loss) Related to Accounts & Other Receivables	17,162,332	7,882,624
Other Income	69,264,304	71,276,977
Add: Accounts Receivables balance b/d	297,667,172	116,232,518
Less: Accounts Receivables balance c/d	(275,676,676)	(297,667,172)
Add: Advance Against Sale C/d	24,491,844	66,018,250
Less: Advance Against Sale b/d	(66,018,250)	(145,155,440)
Less: Export Bill Collection Charge	(516,761)	(1,450,943)
	891,049,224	1,085,981,691

	2022-2023 BDT	2021-2022 BDT
36 Cash Paid to Suppliers, employees and others expenses		
Cost of Goods Sold	(706,543,271)	(1,102,472,058)
Administrative expenses	(15,010,273)	(12,887,197)
Selling and distribution Expenses	(7,520,339)	(12,047,008)
Adjustment for Depreciation	95,272,830	90,422,243
Adjustment for Amortization	34,650	49,500
Depreciation on ROU assets	1,925,255	1,192,861
Increase/Decrease Trade Payables	10,373,196	46,294,247
Foreign Exchange Gain/(Loss) Related to Accounts & Other Payables	(20,845,011)	(22,177,109)
Increase/Decrease Liability for expenses	(8,175,814)	11,712,079
Increase/(Decrease) Workers' Profit Participation Fund (WPPF)	(5,564,995)	-
Increase/(Decrease) Advance Deposit and Prepayment	-	1,312,904
Increase/Decrease Inventory	(61,196,683)	(25,751,085)
	(717,250,455)	(1,024,350,623)
37 Income Tax paid		
Opening AIT	10,814,490	2,870,576
Closing AIT	(10,659,081)	(10,814,490)
Current year Provision	(10,693,160)	(10,605,279)
Opening Provision for Tax	(10,667,434)	(2,870,600)
Closing Provision for Tax	10,608,235	10,667,434
	(10,596,950)	(10,752,359)
38 Cash flow for Property Plant and Equipment / Capital in Working Progress		
Addition to Property Plant & Equipments	(8,337,813)	(379,012,744)
Addition to Capital Work In Progress	-	(31,828,266)
Adjustment for Transfer from CWIP to PPE	-	240,627,645
	(8,337,813)	(170,213,365)
39 Reconciliation of Net profit before tax with Cash flow from operating activities		
Net profit before income tax	61,144,094	111,299,904
Add: Finance Cost	96,670,087	86,477,346
Adjustment for Depreciation	95,272,830	90,422,243
Adjustment for Amortization	34,650	49,500
Depreciation on ROU assets	1,925,255	1,192,861
Increase/(Decrease) Workers' Profit Participation Fund (WPPF)	(2,507,790)	5,564,995
(Increase)/Decrease Inventory	(61,196,683)	(25,751,085)
(Increase)/Decrease Receivable	21,990,496	(181,434,654)
Increase/Decrease Advance deposits and prepayments	-	1,312,904
Increase/(Decrease) Accounts Payables	(31,153,210)	(32,842,943)
Increase/Decrease Liability for expenses	(8,175,814)	11,712,079
Unrealized Foreign Exchange Gain/(Loss)	(205,146)	(9,207,350)
Unrealized Foreign Exchange Gain/(Loss)	-	2,835,268
Income Tax Paid	(10,596,950)	(10,752,359)
Net Cash (used in)/generated by operating activities	163,201,820	50,878,709

40 Events After The Reporting Period

Mk Footware PLC has approved 10% cash dividend other than the sponsors and directors for the FY2022-23. The meeting held on 28th October, 2023.

41 Related Party Disclosure

During the year, The Company carried out a numbers of transactions with related parties in the normal course of business. The names of the related parties and nature of these transaction have been set out in accordance with the provisions of IAS -24: "Related Party Disclosure".

Name of Party	Relationship	Nature of	Opening Balance as at	Transaction du	ing the year	Closing Balance as at
	-	Transaction	01 July, 2022 Dr./(Cr.)	Dr.	Cr.	30 June, 2023 Dr./(Cr.)
Moynakuti Agro Industries Limited	Common Directorship	Inter Company Receivable	116,876,000	-	16,550,000	100,326,000
Noor Mohammed	Managing Director & Sponsor	Directors' Remuneration		3,600,000	1,801,000	1,799,000
Mohammed Tohidul Islam	Company Secretary & Shareholder	Salary	-	1,320,000	1,210,000	110,000
Md.Masud Rana	Manager Finance & Shareholder	Salary	-	365,500	335,042	30,458
			116,876,000	5,285,500	19,896,042	100,326,000

42 Capacity Utilization

Disclosure as per requirement of schedule XI, part II, para 7 of Company Act 1994

Section	Installed Capacity Per day (Per Shift) Pcs.	Utilization Per day (Per Shift Pcs)	Utilization
Period ended 30 June 2023 Finishing - Shoes (Pcs)	10,000	3.964	39.64%

42.01 Disclosure as per requirement of schedule XI, Part II, Para 8 of Company Act, 1994

- a) During the period no import in respect of raw materials and capital machineries on CIF basis has been made. The company import raw materials and capital machineries on CFR basis.
- b) No Expenditure in foreign currency during the financial year on account of royalty, know-how, processional consultation fee, interest and other matters.
- c) Value of all imported raw materials, spare parts and components consumed during the period and the value of all indigenous raw materials, spare parts and components similarly consumed and the percentage of each to the total consumption are as under:

Item Names	Consumed	% of Consumption
Raw Materials	452,706,708	100%

d) The company has not remitted any amount during the period in foreign currencies on account of dividend.

e) The company has not earned in foreign exchange from royalty, know-how, professional and consultation fee, dividend and other income except exports for goods calculated on FOB basis. Details are given below:

Particulars	Amount in (USD)	Amount in (BDT)
FOB Value of Export	\$ 8,083,238.23	821,421,417

43 Disclosures regarding Sales as per Para 3, Part -II, Schedule XI of the Companies Act, 1994

a Quantity-wise sales for the period is as follows:

Name of product	Quantity (pcs)	Rate(Taka)	Taka
Shoes (PCS)	1,093,874	750.93	821,421,417
Total	1,093,874		821,421,417

b The company do not give any brokerage and discount on sales other than usual trade discount.
 Quantitative details of opening stock, purchases / production, consumption / sales and closing stock of raw materials

C and finished goods are as under:

Item	Unit	Opening Stock	Purchases/ Transfer In	Wastage	Transfer Out/ Sales	Closing Stock
		Qty	Qty	Qty	Qty	Qty
Raw material:						
Period ended 30 June 2023	PCS/KG/YRD	4,578,712	7,276,212	-	10,035,903	1,819,022
Work in						
Process:						
Period ended 30 June 2023	Pair	182,613	1,172,720	38,620	1,070,271	246,442
Finished goods:						
Period ended 30 June 2023	Pair	333,394	1,070,271	-	1,093,874	309,791

44 Employee position of MK Footwear PLC (as at June 30, 2023)

Disclosure as per requirement of schedule XI part II, Para 3 of the company Act 1994

All the employees receive salary/wages in excess of Tk. 8,200 per month.

Number of permanent staff19Number of permanent workers688Total707

45 Disclosure as per requirement of schedule XI, Part II, Para 4 of Company Act, 1994

As per Company Act, 1994 part-II, Schedule-XI (4) The profit and loss account will give by way of a note detailed information, showing separately the following payments provided or made during the financial period to the directors, including managing director, the managing agents or manager, if any, by the company, subsidiaries of the company and any other person:-

No.	Particulars	2022-2023	2021-2022
(a)	Managerial Remuneration paid or payable during the period to the directors, including managing directors, a managing agent or manager	9,605,500	9,769,233
(b)	Expenses reimbursed to Managing Agent	Nil	Nil
(c)	Commission or Remuneration payable separately to a managing agent or his associate		

(d)	Commission received or receivable by the managing agent or his associate as selling		
	or buying agent of other concerns in respect of contracts entered into by such	Nil	Nil
	concerns with the company		
(e)	The money value of the contracts for the sale or purchase of goods and		
	materials or supply of services, entered into by the company with the	Nil	Nil
	managing agent or his associate during the financial period.		
(f)	Any other perquisite or benefits in cash or in kind stating, approximate	Nil	Nil
	money value where applicable.	IVII	INII
(g)	Other allowances and commission including guarantee commission	Nil	Nil
(h)	Pensions etc.		
	(i) Pensions	Nil	Nil
	(ii) Gratuities	Nil	Nil
	(iii) Payments from a provident funds, in excess of own subscription and interest	Nil	Nil
	thereon	IVII	IVII
(i)	Share Based payments	Nil	Nil

46 Additional Disclosures

46.01 Revenue

During the reporting year Revenue of the company has been decreased by Tk. 444,169,618 that is 35% corresponding with last year due to economic recession in Europe and Russia-Ukraine war. Most of the brands in Europe is suffering with over stock for which there is significant drop in new orders and as a result the whole Footwear industry in Bangladesh have struggled to get new order from European buyers and as a result of decreased in Revenue, Cash Incentive under non-operationg income is also decreased by 42.05%.

46.02 EPS

During the year Earning Per Share of the company decreased by Tk. 2.12 Per share with corresponding to previous year, the major reason of which the revenue of the company has been decreased by 35%.

46.03 Net Operating Cash Flow Per Share (NOCFPS)

Net Operating Cash Flow Per Share (NOCFPS) increased by Tk. 2.94 per share with corresponding to previous year, the major reason of which Cash Paid to Suppliers, employees & others expenses decreased by 29.98% though Cash Received from Customers and others income decreased by 17.95%.

47 General

47.01 Segment Reporting

As the company operates as a single business and geographic segment no segment reporting is felt necessary.

47.02 Contingent liability

There is no contingent liability as of the balance sheet date.

47.03 Receivable from Directors

Nothing is receivable from the director.

- **47.04** Last year's figures have been rearranged wherever it was found necessary.
- **47.05** Figures appearing in the financial statements have been rounded off to the nearest BDT.

MK FOOTWEAR PLC. Schedule of Property, Plant & Equipment As on 30 June, 2023

		Cost			I	Depreciation		Written Down
Particular's	Balance as on 01 July, 2022	Addition During the Period	Balance as on 30 June, 2023	Rate	Balance as on 01 July, 2022	Charged During the Period	Balance as on 30 June, 2023	Value as on 30 June, 2023
Land and Land Development	97,930,742		97,930,742	%0		1	1	97,930,742
Building & Other Civil Constructions	386,785,225		386,785,225	2%	31,041,563	17,787,183	48,828,746	337,956,479
Plant & Machineries	754,836,237		754,836,237	10%	126,122,128	62,871,411	188,993,539	565,842,698
Electrical Equipments & Installations	31,355,421	120,000	31,475,421	10%	3,503,399	2,785,202	6,288,601	25,186,820
Solar Power Plant	76,905,140		76,905,140	10%	1,281,752	7,562,339	8,844,091	68,061,049
Fire Fighting Equipments & Installation	30,660,197		30,660,197	10%	3,066,020	2,759,418	5,825,438	24,834,759
Furniture & Fixture	6,801,500		6,801,500	10%	799,895	600,161	1,400,056	5,401,444
Motor Vehicles	400,000	8,217,813	8,617,813	20%	144,000	736,018	880,018	7,737,795
Balance at 30 June, 2023	1,385,674,462	8,337,813	1,394,012,275		165,958,757	95,101,732	261,060,489	1,132,951,786
Balance at 30 June, 2022	1,006,661,718	379,012,744	1,385,674,462		75,536,514	90,422,243	165,958,757	1,219,715,705
Depreciation Allocated to:								
Manufacturing Overheads:	93,765,553							
Administrative Expenses:	1,336,179							
	95,101,732							

10,094,786

4,075,384

2,096,353 1,192,861

786,170

1,979,031

14,170,170 12,122,099

(8,217,813)

10,265,884 9,763,589

2,358,510

12,122,099

Total Jun'23 Fotal Jun'22

Generator

10,143,068

Schedule of Intangible Assets MK FOOTWEAR PLC. As on 30 June, 2023

Annex-II

		Cost				Depreciation		Written
Particular's	Balance as at 01 July, 2022	Addition During the Period	Balance as at 30 June, 2023	Rate	Balance as at 01 July, 2022	Charged During the Period	Balance as at 30 June, 2023	Down Value as at 30 June, 2023
Software	165,000		165,000	30%	49,500	34,650	84,150	80,850
Balance as at 30 June, 2023	165,000		165,000		49,500	34,650	84,150	80,850

Details of right-of-use assets MK FOOTWEAR PLC. As on 30 June, 2023

Annex-III

10,094,786 Written down value as at 30 Jun'23 BDT 651,239 171,098 2,358,510 894,537 30 Jun'23 Total at BDT Adjustment during the period BDT Depreciation 569,251 569,834 171,098 786,170 Charge for the period BDT 1,572,340 325,286 81,405 Balance at 01 July'22 BDT Months 36/36 11/60 8/60 1/60 651,239 10,265,884 2,358,510 894,537 30 Jun'23 Total at BDT (3,984,760)(4,233,053)Adjustment during the period BDT Cost 10,265,884 the period Addition during BDT 2,358,510 4,879,297 4,884,292 Balance at 01 July'22 BDT Motor Vehicles-01 Motor Vehicles-02 Asset category Dhaka Office

Depreciation Allocated to:

Manufacturing Overheads: Administrative Expenses:

171,098 1,925,255 **2,096,353**

MK FOOTWEAR PLC. Details of lease liability As on 30 June, 2023

					٠				
Particulars	Date of	Date of	Lease period (months)	Total Lease value	Discount	PV of lease	Interest for the vear	Lease payment during the vear	Net lease liabilities as at 30 lune 2023
	BDT		BDT	BDT	(%)	BDT	BDT	BDT	BDT
Dhaka Office	0.0	1,112, 22	36	000 002 6	9.00%	067 610	47 202	(000'006)	,
Motor Vehicles-01	Jur-20 Mar-22	February-2027	09	4 757 684	8.75%	3 634 667	114 273	(3,748,940)	
Motor Vehicles-02	Jun-22	May-27	09	4,747,654	8.75%	3,784,086	122,069	(3,906,155)	
Generator	Jun'23	May'28	09	8,000,000	%00.6	8,000,000	70,000	(171,951)	7,898,049
Total 2023			•	20,205,338		16,276,372	348,724	(8,727,046)	7,898,049
Total 2022				12,205,338		9,321,686	250,920	(1,296,235)	8,276,371
		-	•						
Particulars	Lease current portion	Lease non-current portion	Total						
Motor Vehicles-01									
Motor Vehicles-02	1		•						
Dhaka Office	1	1							
Generator	1,416,253	6,481,796	7,898,049						
	1,416,253	6,481,796	7,898,049						

MK FOOTWEAR PLC. Calculation of Deferred tax As at 30 June, 2023

Annex-V **Amount in BDT Amount in BDT Particulars** 30-Jun-2023 30-Jun-2022 A. Deferred Tax (Income)/Expenses to be recognised in Profit and Loss A/C Carrying value (Accounting Base) Property, Plant and Equipment 1,132,951,786 1,219,715,705 Intangible Assets 34,650 49,500 WPPF (3,057,205)(5,564,995)Unrealized Foreign exchange Gain/(Loss) 1,310,170 10,206,238 Cash Incentive 69,186,905 71,266,360 Un-Used Tax Loss 1,200,426,306 1,224,406,448 Carrying value (Tax Base) Property, Plant and Equipment 959,820,427 1,047,248,134 **Intangible Assets** 49,500 34,650 Unrealized Foreign exchange Gain/(Loss) Cash Incentive 18,715,188 55,113,000 **Un-Used Tax Loss** 130,639,697 143,241,655 1,121,811,920 1,233,050,331 A. Taxable /(Deductible)temporary difference 78,614,386 (8,643,883) Income Tax rate of Operation Except Cash Incentive 12% 12% Income Tax rate for Cash Incentive 10% 10% 8,424,292 Deferred Tax Liabilities/(Assets) at the end of the year (1,360,333)Closing Deferred Tax (Asset)/Liabilities 8,424,292 (1,360,333)Opening Deferred Tax (Asset)/Liabilities (1,360,333)1,034,327 Deferred Tax (Income)/Expenses to be recognised in Profit and Loss A/C 9,784,625 (2,394,660) B. Deferred Tax on Fair Value Gain/(Loss) to be recognised in Other Comprehensive Income Carrying value of Investment (Accounting Base) 183,367,500 Carrying value of Investment (Tax Base) 17,250,000 Taxable /(Deductible) temporary difference 166,117,500 Income Tax rate for Fair Value Gain/(Loss) 10% Deferred Tax Liabilities/(Assets) at the end of the year 16,611,750 Closing Deferred Tax (Asset)/Liabilities 16,611,750 Opening Deferred Tax (Asset)/Liabilities Deferred Tax (Income)/Expenses to be recognised in Other Comprehensive 16,611,750 Income

Total Closing Deferred Tax (Asset)/Liabilities (A+B)

25,036,042

MK Footwear PLC. Trade Receivable As at 30 June. 2023

		As at	30 June, 20)23				Annex-VI
SC OR L/C NO	Client Name	Inv No	USD	Exc. Rate	BDT	USD	Closing Rate	BDT
DC XIA1505663	AIDER/DEICHMANN	MKFL/JANA/497/2022	2,801.30	93.45	261,781	2801.3	108.18	303,045
21640FLC0037321	REDTAPE	MKFL/RT/598/2022	81,878.75	94.73	7,746,901	81,878.75	108.18	8,857,643
21640FLC0037321	REDTAPE	MKFL/RT/644/22	36,890.00	106.17	3,916,611	36,890.00	108.18	3,990,760
MK0051/TR2023	TONGRUI	MKFL/TAMARIS/732/2023	69,744.30	106.02	7,394,068	69,744.30	108.18	7,544,938
MK0051/TR2023	TONGRUI	MKFL/S'Oliver/744/2023	33,360.00	106.84	3,564,182	33,360.00	108.18	3,608,885
MK0051/TR2023	TONGRUI	MKFL/TAMARIS/745/2023	147,269.85	106.84	15,734,311	147,269.85	108.18	15,931,652
MK0051/TR2023	TONGRUI	MKFL/TAMARIS/746/2023	74,984.55	107.41	8,054,091	74,984.55	108.18	8,111,829
MK0051/TR2023	TONGRUI	MKFL/S'Oliver/747/2023	10,680.00	107.41	1,147,139	10,680.00	108.18	1,155,362
MK0051/TR2023	TONGRUI	MKFL/TAMARIS/753/2023	2,639.25	107.41	283,482	2,639.25	108.18	285,514
MK0051/TR2023	TONGRUI	MKFL/S'Oliver/754/2023	32,640.00	107.41	3,505,862	32,640.00	108.18	3,530,995
MK0051/TR2023	TONGRUI	MKFL/S'Oliver/763/2023	20,880.00	107.41	2,242,721	20,880.00	108.18	2,258,798
MK0051/TR2023	TONGRUI	MKFL/S'Oliver/773/2023	3,840.00	107.41	412,454	3,840.00	108.18	415,411
MK0051/TR2023	TONGRUI	MKFL/S'Oliver/810/2023	68,880.00	108.18	7,451,438	68,880.00	108.18	7,451,438
MK0052/TR2023	TONGRUI	MKFL/TAMARIS/742/2023	33,412.71	107.41	3,588,859	33,412.71	108.18	3,614,587
MK0052/TR2023	TONGRUI	MKFL/TAMARIS/755/2023	45,278.42	107.41	4,863,355	45,278.42	108.18	4,898,219
MK0052/TR2023	TONGRUI	MKFL/TAMARIS/764/2023	37,380.33	107.41	4,015,021	37,380.33	108.18	4,043,804
MK0052/TR2023	TONGRUI	MKFL/TAMARIS/774/2023	24,117.78	107.41	2,590,491	24,117.78	108.18	2,609,061
MK0053/TR2023	TONGRUI	MKFL/S'OLIVER/828/2023	25,242.00	108.18	2,730,680	25,242.00	108.18	2,730,680
SLDM-A010607F02001	SLDM/DEICHMANN	MKFL/SLDM/782/2023	16,800.00	108.18	1,817,424	16,800.00	108.18	1,817,424
SLDM-A010607F02001	SLDM/DEICHMANN	MKFL/SLDM/804/2023	17,948.00	108.18	1,941,615	17,948.00	108.18	1,941,615
SLDM-A010607F02001	SLDM/DEICHMANN	MKFL/SLDM/815/2023	25,774.00	108.18	2,788,231	25,774.00	108.18	2,788,231
SLDM-A010607F02001	SLDM/DEICHMANN	MKFL/SLDM/816/2023	22,400.00	108.18	2,423,232	22,400.00	108.18	2,423,232
SLDM-A010607F02001	SLDM/DEICHMANN	MKFL/SLDM/817/2023	6,300.00	108.18	681,534	6,300.00	108.18	681,534
SLDM-A010607F02001	SLDM/DEICHMANN	MKFL/SLDM/824/2023	21,252.00	108.18	2,299,041	21,252.00	108.18	2,299,041
SLDM-A010607F02001	SLDM/DEICHMANN	MKFL/SLDM/825/2023	15,680.00	108.18	1,696,262	15,680.00	108.18	1,696,262
SLDM-A010607F02001	SLDM/DEICHMANN	MKFL/SLDM/826/2023	9,800.00	108.18	1,060,164	9,800.00	108.18	1,060,164
SLDM-A010607F02001	SLDM/DEICHMANN	MKFL/SLDM/827/2023	34,300.00	108.18	3,710,574	34,300.00	108.18	3,710,574
SLDM-A01CA06A	SLDM/DEICHMANN	MKFL/SLDM/784/2023	28,560.00	108.18	3,089,621	28,560.00	108.18	3,089,621
SLDM-A01CA06A	SLDM/DEICHMANN	MKFL/SLDM/785/2023	15,680.00	108.18	1,696,262	15,680.00	108.18	1,696,262
SLDM-A01CA06A	SLDM/DEICHMANN	MKFL/SLDM/808/2023	2,800.00	108.18	302,904	2,800.00	108.18	302,904
SLDM-A01CA06A	SLDM/DEICHMANN	MKFL/SLDM/809/2023	8,960.00	108.18	969,293	8,960.00	108.18	969,293
SLDM-A01CA06A	SLDM/DEICHMANN	MKFL/SLDM/807/2023	25,102.00	108.18	2,715,534	25,102.00	108.18	2,715,534
SLDM-A01CA06A	SLDM/DEICHMANN	MKFL/SLDM/811/2023	23,996.00	108.18	2,595,887	23,996.00	108.18	2,595,887
SLDM-A01CA06A	SLDM/DEICHMANN	MKFL/SLDM/812/2023	19,894.00	108.18	2,152,133	19,894.00	108.18	2,152,133
SLDM-A01CA06A	SLDM/DEICHMANN	MKFL/SLDM/813/2023	22,638.00	108.18	2,448,979	22,638.00	108.18	2,448,979
SLDM-A01CA06A	SLDM/DEICHMANN	MKFL/SLDM/814/2023	8,750.00	108.18	946,575	8,750.00	108.18	946,575
SLDM-A01CA06A	SLDM/DEICHMANN	MKFL/SLDM/821/2023	20,370.00	108.18	2,203,627	20,370.00	108.18	2,203,627
SLDM-A01CA06A	SLDM/DEICHMANN	MKFL/SLDM/822/2023	11,200.00	108.18	1,211,616	11,200.00	108.18	1,211,616
SLDM-A01CA06A	SLDM/DEICHMANN	MKFL/SLDM/823/2023	12,600.00	108.18	1,363,068	12,600.00	108.18	1,363,068
A07AA07B	SLDM/DEICHMANN	MKFL/SLDM/786/2023	28,000.00	108.18	3,029,040	28,000.00	108.18	3,029,040

SC OR L/C NO	Client Name	Inv No	USD	Exc. Rate	BDT	USD	Closing Rate	BDT
A07AA07B	SLDM/DEICHMANN	MKFL/SLDM/787/2023	17,360.00	108.18	1,878,005	17,360.00	108.18	1,878,005
A07AA07B	SLDM/DEICHMANN	MKFL/SLDM/788/2023	7,000.00	108.18	757,260	7,000.00	108.18	757,260
A07AA07B	SLDM/DEICHMANN	MKFL/SLDM/789/2023	8,750.00	108.18	946,575	8,750.00	108.18	946,575
A07AA07B	SLDM/DEICHMANN	MKFL/SLDM/790/2023	15,680.00	108.18	1,696,262	15,680.00	108.18	1,696,262
A07AA07B	SLDM/DEICHMANN	MKFL/SLDM/796/2023	11,200.00	108.18	1,211,616	11,200.00	108.18	1,211,616
A07AA07B	SLDM/DEICHMANN	MKFL/SLDM/798/2023	8,750.00	108.18	946,575	8,750.00	108.18	946,575
A07AA07B	SLDM/DEICHMANN	MKFL/SLDM/799/2023	16,800.00	108.18	1,817,424	16,800.00	108.18	1,817,424
A07AA07B	SLDM/DEICHMANN	MKFL/SLDM/800/2023	5,600.00	108.18	605,808	5,600.00	108.18	605,808
A07AA07B	SLDM/DEICHMANN	MKFL/SLDM/801/2023	12,810.00	108.18	1,385,786	12,810.00	108.18	1,385,786
A07AA07B	SLDM/DEICHMANN	MKFL/SLDM/802/2023	2,100.00	108.18	227,178	2,100.00	108.18	227,178
A07AA07B	SLDM/DEICHMANN	MKFL/SLDM/803/2023	24,500.00	108.18	2,650,410	24,500.00	108.18	2,650,410
A167F2501	SLDM/DEICHMANN	MKFL/SLDM/783/2023	1,750.00	108.18	189,315	1,750.00	108.18	189,315
A167F2501	SLDM/DEICHMANN	MKFL/SLDM/792/2023	2,800.00	108.18	302,904	2,800.00	108.18	302,904
A167F2501	SLDM/DEICHMANN	MKFL/SLDM/793/2023	490.00	108.18	53,008	490.00	108.18	53,008
A167F2501	SLDM/DEICHMANN	MKFL/SLDM/794/2023	140.00	108.18	15,145	140.00	108.18	15,145
A167F2501	SLDM/DEICHMANN	MKFL/SLDM/795/2023	3,640.00	108.18	393,775	3,640.00	108.18	393,775
A167F2501	SLDM/DEICHMANN	MKFL/SLDM/805/2023	3,080.00	108.18	333,194	3,080.00	108.18	333,194
A167F2501	SLDM/DEICHMANN	MKFL/SLDM/806/2023	3,920.00	108.18	424,066	3,920.00	108.18	424,066
A167F2501	SLDM/DEICHMANN	MKFL/SLDM/818/2023	3,360.00	108.18	363,485	3,360.00	108.18	363,485
A167F2501	SLDM/DEICHMANN	MKFL/SLDM/819/2023	3,360.00	108.18	363,485	3,360.00	108.18	363,485
MK2202	SLDM/DEICHMANN	MKFL/SLDM/791/2023	11,520.00	108.18	1,246,234	11,520.00	108.18	1,246,234
MK2202	i i	MKFL/SLDM/797/2023	3,840.00	108.18	415,411	3,840.00	108.18	415,411
MK2202	,	MKFL/SLDM/829/2023	5,120.00	108.18	553,882	5,120.00	108.18	553,882
MK 0048/2022	NOVI	MKFL/TAMARIS/693/2022	13,954.25	106.17	1,481,523	13,954.25	108.18	1,509,571
MK 0048/2022	NOVI	MKFL/TAMARIS/689/2022	598.75	106.17	63,569	598.75	108.18	64,772
MK 0048/2022	NOVI	MKFL/TAMARIS/681/2022	25,823.95	106.17	2,741,729	25,823.95	108.18	2,793,635
MK 0048/2022	NOVI	MKFL/TAMARIS/666/2022	5,251.97	106.17	557,602	5,251.97	108.18	568,158
MK 0048/2022	NOVI	MKFL/TAMARIS/661/2022	11,775.46	106.17	1,250,201	11,775.46	108.18	1,273,870
MK 0048/2022	NOVI	MKFL/TAMARIS/654/2022	4,868.68	106.17	516,908	4,868.68	108.18	526,694
MK 0048/2022	NOVI	MKFL/TAMARIS/650/2022	12,349.81	106.17	1,311,179	12,349.81	108.18	1,336,002
MK 0048/2022	NOVI	MKFL/TAMARIS/648/2022	40,913.05	106.17	4,343,739	40,913.05	108.18	4,425,974
MK 0048/2022	NOVI	MKFL/TAMARIS/646/2022	8,187.10	106.17	869,224	8,187.10	108.18	885,680
MK 0048/2022	NOVI	MKFL/TAMARIS/637/2022	28,525.38	98.35	2,805,471	28,525.38	108.18	3,085,875
MK 0049/2022	NOVI	MKFL/S'OLIVER/723/2023	10,121.37	106.32	1,076,104	10,121.37	108.18	1,094,930
MK 0049/2022	NOVI	MKFL/JANA/714/2023	295.63	106.17	31,387	295.63	108.18	31,981
MK 0049/2022	NOVI	MKFL/S'OLIVER/713/2023	3,018.37	106.17	320,460	3,018.37	108.18	326,527
MK 0049/2022	NOVI	MKFL/S'OLIVER/706/2022	2,016.84	106.17	214,128	2,016.84	108.18	218,182
MK 0049/2022	NOVI	MKFL/S'OLIVER/691/2022	15,647.91	106.17	1,661,339	15,647.91	108.18	1,692,791
MK 0049/2022	NOVI	MKFL/TAMARIS/690/2022	3,650.21	106.17	387,543	3,650.21	108.18	394,880
MK 0049/2022	NOVI	MKFL/JANA/684/2022	3,834.51	106.17	407,110	3,834.51	108.18	414,817
MK 0049/2022	NOVI	MKFL/S'OLIVER/683/2022	3,263.20	106.17	346,454	3,263.20	108.18	353,013
MK 0049/2022	NOVI	MKFL/JANA/682/2022	41,044.56	106.17	4,357,701	41,044.56	108.18	4,440,201
MK 0049/2022	NOVI	MKFL/JANA/671/2022	8,866.73	106.17	941,381	8,866.73	108.18	959,203
MK 0049/2022	NOVI	MKFL/S'OLIVER/670/2022	22,146.45	106.17	2,351,289	22,146.45	108.18	2,395,803
MK 0049/2022	NOVI	MKFL/TAMARIES/669/2022	42,167.94	106.17	4,476,970	42,167.94	108.18	4,561,728
MK 0049/2022	NOVI	MKFL/S'OLIVER/668/2022	6,743.61	106.17	715,969	6,743.61	108.18	729,524
MK 0049/2022	NOVI	MKFL/TAMARIS/667/2022	12,723.48	106.17	1,350,852	12,723.48	108.18	1,376,426

SC OR L/C NO	Client Name	Inv No	USD	Exc. Rate	BDT	USD	Closing Rate	BDT
MK 0049/2022	NOVI	MKFL/TAMARIS/659/2022	42,782.80	106.17	4,542,250	42,782.80	108.18	4,628,243
MK 0049/2022	NOVI	MKFL/S'OLIVER/658/2022	6,122.66	106.17	650,043	6,122.66	108.18	662,350
MK 0049/2022	NOVI	MKFL/JANA/655/2022	18,568.59	106.17	1,971,427	18,568.59	108.18	2,008,750
MK 0049/2022	NOVI	MKFL/JANA/656/2022	5,173.60	106.17	549,281	5,173.60	108.18	559,680
MK 0049/2022	NOVI	MKFL/S'OLIVER/652/2022	31,949.49	106.17	3,392,077	31,949.49	108.18	3,456,295
MK 0049/2022	NOVI	MKFL/TAMARIS/651/2022	28,154.03	106.17	2,989,113	28,154.03	108.18	3,045,703
MK 0049/2022	NOVI	MKFL/TAMARIS/645/2022	28,876.69	106.17	3,065,838	28,876.69	108.18	3,123,880
MK 0050/2022	NOVI	MKFL/TAMARIS/725/2023	2,853.22	106.32	303,354	2,853.22	108.18	308,661
MK 0050/2022	NOVI	MKFL/S'LIVER/724/2023	2,733.47	106.32	290,623	2,733.47	108.18	295,707
MK 0050/2022	NOVI	MKFL/S'LIVER/712/2023	5,516.42	106.17	585,678	5,516.42	108.18	596,766
MK 0050/2022	NOVI	MKFL/TAMARIS/708/2022	21,603.30	106.17	2,293,622	21,603.30	108.18	2,337,045
MK 0050/2022	NOVI	MKFL/S'LIVER/707/2022	1,097.71	106.17	116,544	1,097.71	108.18	118,750
MK 0050/2022	NOVI	MKFL/TAMARIS/705/2022	14,851.96	106.17	1,576,833	14,851.96	108.18	1,606,685
MK 0050/2022	NOVI	MKFL/S'LIVER/704/2022	9,064.03	106.17	962,328	9,064.03	108.18	980,547
MK 0050/2022	NOVI	MKFL/S'LIVER/695/2022	3,426.19	106.17	363,759	3,426.19	108.18	370,646
MK 0050/2022	NOVI	MKFL/TAMARIS/694/2022	25,514.32	106.17	2,708,855	25,514.32	108.18	2,760,139
MK 0050/2022	NOVI	MKFL/TAMARIS/657/2022	20,982.51	106.17	2,227,713	20,982.51	108.18	2,269,888
MK 0050/2022	NOVI	MKFL/S'LIVER/686/2022	10,989.59	106.17	1,166,765	10,989.59	108.18	1,188,854
То	tal		1,932,343		205,758,801	1,932,343		209,040,866

Un-realized Gain/(Loss) on Receivable 3,282,065

MK Footwear PLC. Trade Payable As at 30 June, 2023

											Annex-VII
SL	LC	DATE	B/E	DATE	AMOUNT	Rate As per B.B	BD TAKA	Outstanding L/C	Closing Rate	Closing L/C Liability as per Closing Rate	Exchange Gain/(Loss)
1	026322060059	19.09.2022	C 1773362	27.10.2022	\$ 28,649.20	98.35	2,817,649	2,817,649	108.18	3,099,270	(281,622)
2	026322060077	14.12.2022	C 168737	29.01.2023	\$ 26,000.00	106.08	2,758,080	2,758,080	108.18	2,812,680	(54,600)
3	026322060081	26.12.2022	C 173146	30.01.2023	\$ 80,000.00	106.08	8,486,400	8,486,400	108.18	8,654,400	(168,000)
4	026322060081	26.12.2022	C 170004	29.01.2023	\$ 14,000.00	106.08	1,485,120	1,485,120	108.18	1,514,520	(29,400)
5	026322060081	26.12.2022	C 236556	08.02.2023	\$ 4,000.00	106.32	425,280	425,280	108.18	432,720	(7,440)
6	026323060001	03.01.2023	C 171220	29.01.2023	\$ 44,074.65	106.08	4,675,439	4,675,439	108.18	4,767,996	(92,557)
7	026323060002	03.01.2023	C 167823	29.01.2023	\$ 16,173.00	106.08	1,715,632	1,715,632	108.18	1,749,595	(33,963)
8	026323060002	03.01.2023	C 171222	29.01.2023	\$ 29,000.00	106.08	3,076,320	3,076,320	108.18	3,137,220	(60,900)
9	026323060004	11.01.2023	C 168703	02.02.2023	\$ 99,100.40	106.08	10,512,570	10,512,570	108.18	10,720,681	(208,111)
10	026323060004	11.01.2023	C 168710	02.02.2023	\$ 61,213.19	106.08	6,493,495	6,493,495	108.18	6,622,043	(128,548)
11	026323060004	11.01.2023	C 194859	01.02.2023	\$ 80,327.95	106.32	8,540,468	8,540,468	108.18	8,689,878	(149,410)
12	026323060004	11.01.2023	C 163507	04.03.2023	\$ 69,009.69	106.02	7,316,407	7,316,407	108.18	7,465,468	(149,061)
13	026323060010	20.02.2023	C 242322	28.03.2023	\$ 356.62	106.02	37,809	37,809	108.18	38,579	(770)
14	026323060010	20.02.2023	C 455669	19.03.2023	\$ 44,145.61	106.02	4,680,318	4,680,318	108.18	4,775,672	(95,355)
15	026323060010	20.02.2023	C 479104	23.03.2023	\$ 33,528.70	106.02	3,554,713	3,554,713	108.18	3,627,135	(72,422)
16	026323060010	20.02.2023	C 511949	29.03.2023	\$ 8,301.35	106.02	880,109	880,109	108.18	898,040	(17,931)
17	026323060011	23.02.2023	C 174643	06.03.2023	\$ 1,500.00	106.02	159,030	159,030	108.18	162,270	(3,240)
18	026323060011	23.02.2023	C 474722	22.03.2023	\$ 82,000.00	106.02	8,693,640	8,693,640	108.18	8,870,760	(177,120)
19	026323060011	23.02.2023	C 474737	22.03.2023	\$ 36,000.00	106.02	3,816,720	3,816,720	108.18	3,894,480	(77,760)
20	026323060011	23.02.2023	C 237383	27.03.2023	\$ 7,000.00	106.02	742,140	742,140	108.18	757,260	(15,120)
21	026323060011	23.02.2023	C 601869	13.04.2023	\$ 29,150.00	106.84	3,114,386	3,114,386	108.18	3,153,447	(39,061)
22	026323060011	23.02.2023	C 596387	12.04.2023	\$ 19,000.00	106.84	2,029,960	2,029,960	108.18	2,055,420	(25,460)
23	026323060011	23.02.2023	C 571149	09.04.2023	\$ 44,438.70	106.84	4,747,831	4,747,831	108.18	4,807,379	(59,548)
24	026323060011	23.02.2023	C 658944	29.04.2023	\$ 53,400.00	106.84	5,705,256	5,705,256	108.18	5,776,812	(71,556)
25	026323060011	23.02.2023	C 701855	08.05.2023	\$ 13,060.50	107.41	1,402,828	1,402,828	108.18	1,412,885	(10,057)
26	026323060012	23.02.2023	C 434286	15.03.2023	\$ 10,365.60	106.02	1,098,961	1,098,961	108.18	1,121,351	(22,390)
27	026323060012	23.02.2023	C 596036	12.04.2023	\$ 3,806.80	106.84	406,719	406,719	108.18	411,820	(5,101)
28	026323060012	23.02.2023	C 658897	29.04.2023	\$ 6,021.20	106.84	643,305	643,305	108.18	651,373	(8,068)
29	026323060017	29.03.2023	C 701777	08.05.2023	\$ 5,517.00		592,581	592,581	108.18	596,829	(4,248)
30	026323060017	29.03.2024	C 701815	08.05.2023	\$ 2,305.00		247,580	247,580	108.18	249,355	(1,775)
31	026323060017	29.03.2026	C 701871	23.05.2023	\$ 994.50		106,819	106,819	108.18	107,585	(766)
32	026323060018	29.03.2023	C 596373	12.04.2023	\$ 29,500.00	106.84	3,151,780	3,151,780	108.18	3,191,310	(39,530)
33	026323060018	29.03.2023	C 646715	25.04.2023	\$ 13,500.00		1,442,340	1,442,340	108.18	1,460,430	(18,090)
34	026323060018	29.03.2023	C-323484	26.04.2023	\$ 1,200.00		128,208	128,208	108.18	129,816	(1,608)
35	026323060018	29.03.2023	C 664884	30.04.2023	\$ 9,000.00		961,560	961,560	108.18	973,620	(12,060)
36	026323060018	29.03.2024	C 701754	08.05.2023	\$ 757.00		81,309	81,309	108.18	81,892	(583)
37	026323060018	29.03.2025	C701986	08.05.2023	\$ 9,972.00		1,071,093	1,071,093	108.18	1,078,771	(7,678)
38	026323060024	18.04.2023	C793343	23.05.2023	\$ 6,344.05		681,414	681,414	108.18	686,299	(4,885)
39	026323060024	18.04.2023	C832035	30.05.2023	\$ 27,595.38		2,964,020	2,964,020	108.18	2,985,268	(21,248)
40	0263230400076	12.02.2023			\$ 11,383.29		1,231,444	1,231,444	108.18	1,231,444	-
41	0263230400150	23.03.2023			\$ 8,047.94	108.18	870,626	870,626	108.18	870,626	-
	Total	l			\$ 1,070,163.88		113,547,359	113,547,359		115,724,400	(2,177,041)



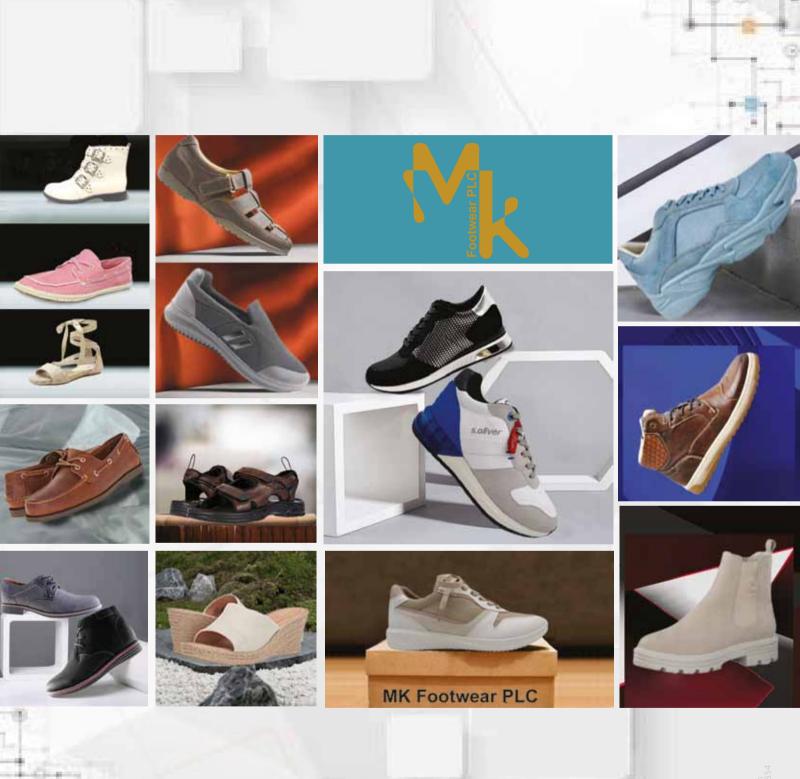
PROXY FORM

I/We															
of															
being	shareholder	(s)	of	MK		FOOT	WEAR		PLC	do		nereby		appoint
Mr./Mrs./M	s					0	f					as	May/o	our P	roxy to
attend and	vote for me /u	s and	on my /	our be	ehalf a	t the 8t	h Annu	al Ger	neral M	eeting	(AGM)) of the	Compa	any to	be held
on Sunday	, January 28,	2024 a	at 3.30	p.m. a	t Digita	al Platf	orm an	d any	adjouri	nment	thereo	f or at	any pol	I that	may be
taken in co	nsequence th	erefore	e. As w	itness	my/ou	r hand	this	da	ay of			2024	l.	[
														1	/enue
(Signature	of the Shareho	older)					(Signat	ure of	Proxy)						amp 20.00
, (-ig, (-ig, (-ig															
BO ID No.															
No. of Shar	es held									Da	ited				
Note:	00 11010									D 0					
1. A Memb	per entitled to a					-				-					
	of Proxy, duly ot later than 48														
as valid	l.														
			ЛЬ			\bigcirc			ΛE) I				
	otwear P	Na	ayonpur B	azar, Cha	lkpara, M	ledical mo	ore, Mawn	a - Dulivi	AF ta Rd, Ma	wna Unio	n 1740, G	Gazipur.			
	Ē					END						·			
					AII	LINU	ANGL	. OLI							
•	ecord my att								• •	,	_			•	-
	at 3.30 p.m. nce therefore	_	jital Pl	attorm	and	any ad	djourn	ment	thereo	f or at	any p	ooli tha	at may	be ta	aken in
·	he Member/F														
BO ID No.															
No of Ob	an hald											D-4	_		
No. of Shar	es held											Date	d		

(Signature of the Shareholder)

Date

(Signature of Proxy)



Nayonpur Bazar, Chalkpara, Medical more, Mawna - Dulivita Rd, Mawna Union 1740, Gazipur. Tel: +880-02-9836386, Fax: +880-02-9836386, E-mail: info@mk-footwear.com Website: https://mk-footwear.com/